



Price Guide



2024

48 hour national distribution launched from finished stock

2022

Roman wins second Queens Award for International Trade in 2022

2021

The Carbon Trust certifies Roman as Carbon Neutral



Solid Surface Fabrication Plant added 2016 to the Solid Surface Moulding Plant



The Duke of Kent visits Roman to 2015 celebrate 30th Anniversary



Roman Ireland opens as a sales and 2014 distribution operation



2011

Roman launches sales and marketing division in Malaysia to cover the Asia Pacific region

2010

1995

Roman welcomes the Duke of Wessex to the factory to celebrate 25th Anniversary

1985

Roman launches specialist aluminium plant in Kuala Lumpur



Opening of the factory extension by the Prime Minister, Rt Hon Tony Blair



Roman moves into a purpose-built factory



Roman founded by Gerry Osborne



Colours	04-07
Liberty	08-14
Innov8	15-19
Embrace	20-21
Haven8	22-24
Haven6	24-28
Haven Framed	28-29
Wetroom Panels	30-38
Shower Trays	39-41
Bath Screens	42-48
Vanity Units	49
Accessories	50-51

Sliding Door



Soft cushioned close system







GLASS

10

Size (mm)	Handing	Adjustment Door & In-Line (mm)	Adjustment Side Panel (mm)	Aperture ((mm))	Door Code	Side Panel Code	RRP (ex VAT)	RRP (inc VAT)
1200 x 800	Left Hand	1173 - 1187	773 - 787	495	CSL009	CP005	£2,110.00	£2,532.00
1200 x 800	Right Hand	1173 - 1187	773 - 787	495	CSL010	CP006	£2,110.00	£2,532.00
1200 x 900	Left Hand	1173 - 1187	873 - 887	495	CSL009	CP007	£2,190.00	£2,628.00
1200 x 900	Right Hand	1173 - 1187	873 - 887	495	CSL010	CP008	£2,190.00	£2,628.00
1400 x 800	Left Hand	1373 - 1387	773 - 787	595	CSL011	CP005	£2,210.00	£2,652.00
1400 x 800	Right Hand	1373 - 1387	773 - 787	595	CSL012	CP006	£2,210.00	£2,652.00
1400 x 900	Left Hand	1373 - 1387	873 - 887	595	CSL011	CP007	£2,290.00	£2,748.00
1400 x 900	Right Hand	1373 - 1387	873 - 887	595	CSL012	CP008	£2,290.00	£2,748.00
1500 x 800	Left Hand	1473 - 1487	773 - 787	645	CSL013	CP005	£2,260.00	£2,712.00
1500 x 800	Right Hand	1473 - 1487	773 - 787	645	CSL014	CP006	£2,260.00	£2,712.00
1500 x 900	Left Hand	1473 - 1487	873 - 887	645	CSL013	CP007	£2,340.00	£2,808.00
1500 x 900	Right Hand	1473 - 1487	873 - 887	645	CSL014	CP008	£2,340.00	£2,808.00
1700 x 800	Left Hand	1673 - 1687	773 - 787	745	CSL015	CP005	£2,360.00	£2,832.00
1700 x 800	Right Hand	1673 - 1687	773 - 787	745	CSL016	CP006	£2,360.00	£2,832.00
1700 x 900	Left Hand	1673 - 1687	873 - 887	745	CSL015	CP007	£2,440.00	£2,928.00
1700 x 900	Right Hand	1673 - 1687	873 - 887	745	CSL016	CP008	£2,440.00	£2,928.00

Colours corner products are designed to be installed onto Roman standard trays and wet room floors. In the case of a tray installation; the tiles must not encroach the tray apron by more than 10mm.

The adjustment range stated is the min-max product size.



Alcove Fitting

Size (mm)	Handing	Adjustment Door & In-Line (mm)	Aperture (mm)	Door Code	RRP (ex VAT)	RRP (inc VAT)
1200	Left Hand	1166 - 1194	495	CSL001	£1,500.00	£1,800.00
1200	Right Hand	1166 - 1194	495	CSL002	£1,500.00	£1,800.00
1400	Left Hand	1366 - 1394	595	CSL003	£1,600.00	£1,920.00
1400	Right Hand	1366 - 1394	595	CSL004	£1,600.00	£1,920.00
1500	Left Hand	1466 - 1494	645	CSL005	£1,650.00	£1,980.00
1500	Right Hand	1466 - 1494	645	CSL006	£1,650.00	£1,980.00
1700	Left Hand	1666 - 1694	745	CSL007	£1,750.00	£2,100.00
1700	Right Hand	1666 - 1694	745	CSL008	£1,750.00	£2,100.00



Brushed Black Chrome Polished Black Chrome add BBL to Codes



add PBL to Codes



Brushed Chrome add BCR to Codes



Polished Chrome add PCR to Codes



Brushed Brass add BBR to Codes



Polished Brass add PBR to Codes



Brushed Nickel add BNI to Codes



Polished Nickel add PNI to Codes



Brushed Gold Optic add BGO to Codes



Polished Gold Optic add PGO to Codes



Matt White add MWH to Codes

Hinged Door with In-Line Panel

TOTAL HEIGHT 2000 mm





Colours corner products are designed to be installed onto Roman standard trays and wet room floors. In the case of a tray installation; the tiles must not encroach the tray apron by more than 10mm.

The adjustment range stated is the min-max of the side panel the door and in-line do not have any adjustment.









Corner Fitting

Size (mm)	Handing	Adjustment Side Panel (mm)	Aperture (mm)	Door Code	In-Line Panel Code	Side Panel Code	RRP (ex VAT)	RRP (inc VAT)
1000 x 800	Left Hand	773-787	620	CD001	CI009	CP001	£2,240.00	£2,688.00
1000 x 800	Right Hand	773-787	620	CD001	CI010	CP002	£2,240.00	£2,688.00
1000 x 900	Left Hand	873-887	620	CD001	CI009	CP003	£2,270.00	£2,724.00
1000 x 900	Right Hand	873-887	620	CD001	CI010	CP004	£2,270.00	£2,724.00
1200 x 800	Left Hand	773-787	620	CD001	CI011	CP001	£2,290.00	£2,748.00
1200 x 800	Right Hand	773-787	620	CD001	CI012	CP002	£2,290.00	£2,748.00
1200 x 900	Left Hand	873-887	620	CD001	CI011	CP003	£2,320.00	£2,784.00
1200 x 900	Right Hand	873-887	620	CD001	CI012	CP004	£2,320.00	£2,784.00
1400 x 800	Left Hand	773-787	620	CD001	CI013	CP001	£2,390.00	£2,868.00
1400 x 800	Right Hand	773-787	620	CD001	CI014	CP002	£2,390.00	£2,868.00
1400 x 900	Left Hand	873-887	620	CD001	CI013	CP003	£2,420.00	£2,904.00
1400 x 900	Right Hand	873-887	620	CD001	CI014	CP004	£2,420.00	£2,904.00
1600 x 800	Left Hand	773-787	620	CD001	CI015	CP001	£2,515.00	£3,018.00
1600 x 800	Right Hand	773-787	620	CD001	CI016	CP002	£2,515.00	£3,018.00
1600 x 900	Left Hand	873-887	620	CD001	CI015	CP003	£2,545.00	£3,054.00
1600 x 900	Right Hand	873-887	620	CD001	CI016	CP004	£2,545.00	£3,054.00



Alcove Fitting

Size (mm)	Handing	Adjustment Door & In-Line (mm)	Aperture (mm)	Door Code	In-Line Panel Code	RRP (ex VAT)	RRP (inc VAT)
1000	Left Hand	973-987	620	CD001	CI001	£1,650.00	£1,980.00
1000	Right Hand	973-987	620	CD001	CI002	£1,650.00	£1,980.00
1200	Left Hand	1173-1187	620	CD001	CI003	£1,700.00	£2,040.00
1200	Right Hand	1173-1187	620	CD001	CI004	£1,700.00	£2,040.00
1400	Left Hand	1373-1387	620	CD001	CI005	£1,800.00	£2,160.00
1400	Right Hand	1373-1387	620	CD001	CI006	£1,800.00	£2,160.00
1600	Left Hand	1573-1587	620	CD001	CI007	£1,925.00	£2,310.00
1600	Right Hand	1573-1587	620	CD001	CI008	£1,925.00	£2,310.00



add BBL to Codes



Brushed Black Chrome Polished Black Chrome add PBL to Codes



Brushed Chrome add BCR to Codes



Polished Chrome add PCR to Codes



Brushed Brass add BBR to Codes



Polished Brass add PBR to Codes



Brushed Nickel add BNI to Codes



Polished Nickel add PNI to Codes



Brushed Gold Optic add BGO to Codes



Polished Gold Optic add PGO to Codes

Hinged Door with Two In-Line Panels

TOTAL HEIGHT 2000 mm











Corner Fitting

Size (mm)	Handing	Adjustment Door & In-Line (mm)	Adjustment Side Panel (mm)	Aperture (mm)	Door Code	In-Line Panel Code	Side Panel Code	RRP (ex VAT)	RRP (inc VAT)
1200 x 800	Left Hand	1164 - 1178	773 - 787	625	CD002	CI020	CP001	£2,740.00	£3,288.00
1200 x 800	Right Hand	1164 - 1178	773 - 787	625	CD002	CI021	CP002	£2,740.00	£3,288.00
1200 x 900	Left Hand	1164 - 1178	873 - 887	625	CD002	CI020	CP003	£2,770.00	£3,324.00
1200 x 900	Right Hand	1164 - 1178	873 - 887	625	CD002	CI021	CP004	£2,770.00	£3,324.00
1400 x 800	Left Hand	1364 - 1378	773 - 787	625	CD002	CI022	CP001	£2,840.00	£3,408.00
1400 x 800	Right Hand	1364 - 1378	773 - 787	625	CD002	CI023	CP002	£2,840.00	£3,408.00
1400 x 900	Left Hand	1364 - 1378	873 - 887	625	CD002	CI022	CP003	£2,870.00	£3,444.00
1400 x 900	Right Hand	1364 - 1378	873 - 887	625	CD002	CI023	CP004	£2,870.00	£3,444.00
1600 x 800	Left Hand	1564 - 1578	773 - 787	625	CD002	CI024	CP001	£2,940.00	£3,528.00
1600 x 800	Right Hand	1564 - 1578	773 - 787	625	CD002	CI025	CP002	£2,940.00	£3,528.00
1600 x 900	Left Hand	1564 - 1578	873 - 887	625	CD002	CI024	CP003	£2,970.00	£3,564.00
1600 x 900	Right Hand	1564 - 1578	873 - 887	625	CD002	CI025	CP004	£2,970.00	£3,564.00

Colours corner products are designed to be installed onto Roman standard trays and wet room floors. In the case of a tray installation; the tiles must not encroach the tray apron by more than 10mm.

The adjustment range stated is the min-max of the side panel the door and in-line do not have any adjustment.



Alcove Fitting

Size (mm)	Adjustment (mm)	Aperture (mm)	Door Code	In-Line Panel Code	RRP (ex VAT)	RRP (inc VAT)	
1200	1166 - 1194	625	CD002	CI017	£2,150.00	£2,580.00	
1400	1366 - 1394	625	CD002	CI018	£2,250.00	£2,700.00	
1600	1566 - 1594	625	CD002	CI019	£2.350.00	£2.820.00	



Brushed Black Chrome Polished Black Chrome add BBL to Codes



add PBL to Codes



Brushed Chrome add BCR to Codes



Polished Chrome add PCR to Codes



Brushed Brass add BBR to Codes



Polished Brass add PBR to Codes



Brushed Nickel add BNI to Codes



Polished Nickel add PNI to Codes



Brushed Gold Optic add BGO to Codes



Polished Gold Optic add PGO to Codes

Wetroom Panels

TOTAL HEIGHT 2000 mm









Size (mm)	Description	Handing	Adjustment (mm)	Code	RRP (ex VAT)	RRP (inc VAT)
800	Wetroom Panel	Left Hand	+/- 7.5 mm	CW001	£550.00	£660.00
800	Wetroom Panel	Right Hand	+/- 7.5 mm	CW002	£550.00	£660.00
900	Wetroom Panel	Left Hand	+/- 7.5 mm	CW003	£600.00	£720.00
900	Wetroom Panel	Right Hand	+/- 7.5 mm	CW004	£600.00	£720.00
1000	Wetroom Panel	Left Hand	+/- 7.5 mm	CW005	£660.00	£792.00
1000	Wetroom Panel	Right Hand	+/- 7.5 mm	CW006	£660.00	£792.00
1200	Wetroom Panel	Left Hand	+/- 7.5 mm	CW007	£760.00	£912.00
1200	Wetroom Panel	Right Hand	+/- 7.5 mm	CW008	£760.00	£912.00
300	Pivoting Deflector Panel	-	_	CPM001	£350.00	£420.00
1030	Brace Kit Straight and 45°	-	Cut to suit	C4590SQ	£162.42	£194.90
1000	Side Panel Bracing Kit	_	Cut to suit	CT90SQ	£162.42	£194.90
1030	Low Level Bracing Kit Ceiling	_	Cut to suit	CC50SQ	£162.42	£194.90

Colour options for hardware























Brushed Black Chrome

Polished Black

Brushed Chrome

Polished Chrome

Brushed

Brass

Brushed Nickel Polished Brass

Nickel

Brushed Gold Optic

Polished Gold Optic

Matt White

add BBL to Codes add PBL to Codes add PBL to Codes add BCR to Codes add BCR to Codes add BCR to Codes add BRN to Codes add BNI to Codes add BN

Bath Screen

TOTAL HEIGHT









Size (mm)	Handing	Adjustment	Code	RRP (ex VAT)	RRP (inc VAT)	
1011 x 1600	Left Hand	998 - 1012	CS001	£1,040.00	£1,248.00	
1011 x 1600	Right Hand	998 - 1012	CS002	£1.040.00	£1,248,00	

Colour options for hardware























Brushed Black Chrome Polished Black Chrome Brushed Chrome Polished Chrome Brushed Gold Optic Brushed Polished Brushed Polished Brass Brass Nickel Nickel add BBL to Codes add PBL to Codes add BCR to Codes add BC

Liberty Collections

Sliding Door with Fluted Glass





Liberty corner products are designed to be installed onto Roman standard trays and wet room floors. In the

case of a tray installation; the tiles must not encroach

The adjustment range stated is the min-max product size.

the tray apron by more than 10mm.









Soft cushioned close system

Alcove Fitting

Size (mm)	Handing	Adjustment (mm)	Aperture (mm)	Code	RRP (ex VAT)	RRP (inc VAT)	
1200	Left Hand	1166 - 1194	499	KT1D12FL	£1,833.74	£2,200.49	
1200	Right Hand	1166 - 1194	499	KT1D12FR	£1,833.74	£2,200.49	

Corner Fitting

Size (mm)	Handing	Adjustment (mm)	Aperture (mm)	Door Code	Side Panel Code	RRP (ex VAT)	RRP (inc VAT)
1200 x 800	Left Hand	1173 - 1187 & 773 - 787	499	KT1D12FLC	KTR1C8FL	£2,924.39	£3,509.27
1200 x 800	Right Hand	1173 - 1187 & 773 - 787	499	KT1D12FRC	KTR1C8FR	£2,924.39	£3,509.27
1200 x 900	Left Hand	1173 - 1187 & 873 - 887	499	KT1D12FLC	KTR1C9FL	£2,988.81	£3,586.57
1200 x 900	Right Hand	1173 - 1187 & 873 - 887	499	KT1D12FRC	KTR1C9FR	£2988.81	£3,586.57

Colour options for hardware











Polished Chrome add S to codes

Matt Black add B to codes

Brushed Brass add BR to codes

Polished Nickel add PN to codes

Brushed Nickel add N to codes

Sliding Door with Clear Glass for Alcove Fitting













Soft cushioned close system

8mm Glass

Size (mm)	Adjustment (mm)	Aperture (mm)	Code*	RRP (ex VAT)	RRP (inc VAT)
1200	1166 - 1194	499	KT1D12L	£1,164.78	£1,397.74
1400	1366 - 1394	599	KT1D14L	£1,274.79	£1,529.75
1500	1466 - 1494	649	KT1D15L	£1,330.43	£1,596.52
1700	1666 - 1694	749	KT1D17L	£1,441.72	£1,730.06

10mm Glass

Size (mm)	Adjustment (mm)	Aperture (mm)	Code*	RRP (ex VAT)	RRP (inc VAT)
1200	1166 - 1194	499	TT1D12L	£1,304.54	£1,565.45
1400	1366 - 1394	599	TT1D14L	£1,427.75	£1,713.30
1500	1466 - 1494	649	TT1D15L	£1,490.07	£1,788.08
1700	1666 - 1694	749	TT1D17L	£1,614.74	£1,937.68

^{*}Please note: Handing must be specified for the correct codes to be ordered, change L or R after code, Left as L, Right as R, then add your preferred colour letter to codes. eg KT1D12LS to KT1D12RS.

Colour options for hardware



add S to codes



add B to codes







Brushed Brass Polished Nickel add BR to codes add PN to codes

Brushed Nickel add N to codes

Sliding Door with Clear Glass for Corner Fitting





Liberty corner products are designed to be installed onto Roman standard trays and wet room floors. In the case of a tray installation; the tiles must not encroach the tray apron by more than 10mm.

The adjustment range stated is the min-max product size.











8mm Glass

Size (mm)	Adjustment (mm)	Aperture (mm)	Door Code*	Side Panel Code	RRP (ex VAT)	RRP (inc VAT)
1200×800	1173 - 1187 & 773 - 787	499	KT1D12LC	KTR1C8	£1,766.58	£2,119.89
1200 x 900	1173 - 1187 & 873 - 887	499	KT1D12LC	KTR1C9	£1,805.41	£2,166.49
1400 x 800	1373 - 1387 & 773 - 787	599	KT1D14LC	KTR1C8	£1,876.59	£2,251.91
1400 x 900	1373 - 1387 & 873 - 887	599	KT1D14LC	KTR1C9	£1,915.42	£2,298.50
1500×800	1473 - 1487 & 773 - 787	649	KT1D15LC	KTR1C8	£1,932.23	£2,318.67
1500 x 900	1473 - 1487 & 873 - 887	649	KT1D15LC	KTR1C9	£1,971.05	£2,365.27
1700 x 800	1673 - 1687 & 773 - 787	749	KT1D17LC	KTR1C8	£2,043.52	£2,452.22
1700 x 900	1673 - 1687 & 873 - 887	749	KT1D17LC	KTR1C9	£2,082.35	£2,498.81

10mm Glass

Size (mm)	Adjustment (mm)	Aperture (mm)	Door Code*	Side Panel Code	RRP (ex VAT)	RRP (inc VAT)
1200 x 800	1173 - 1187 & 773 - 787	499	TT1D12LC	TTR1C8	£1,978.55	£2,374.25
1200 x 900	1173 - 1187 & 873 - 887	499	TT1D12LC	TTR1C9	£2,022.03	£2,426.43
1400 x 800	1373 - 1387 & 773 - 787	599	TT1D14LC	TTR1C8	£2,101.75	£2,522.11
1400 x 900	1373 - 1387 & 873 - 887	599	TT1D14LC	TTR1C9	£2,145.24	£2,574.28
1500×800	1473 - 1487 & 773 - 787	649	TT1D15LC	TTR1C8	£2,164.07	£2,596.89
1500 x 900	1473 - 1487 & 873 - 887	649	TT1D15LC	TTR1C9	£2,207.56	£2,649.07
1700×800	1673 - 1687 & 773 - 787	749	TT1D17LC	TTR1C8	£2,288.74	£2,746.49
1700 x 900	1673 - 1687 & 873 - 887	749	TT1D17LC	TTR1C9	£2,332.23	£2,798.67

^{*}Please note: Handing must be specified for the correct codes to be ordered, change L or R after code, Left as L, Right as R, then add your preferred colour letter to codes. eg KT1D12LCS to KT1D12RCS

Colour options for hardware







Matt Black



Brushed Brass



Polished Nickel



Brushed Nickel

Neo Angle Enclosure











Size (mm)	Handing	Adjustment	Door Code	Neo-Panels Code	RRP (ex VAT)	RRP (inc VAT)
900 x 900	Left Hand	860 - 875	DXPDB	DXP9PAL	£1,951.94	£2,342.33
900 x 900	Right Hand	860 - 875	DXPDB	DXP9PAR	£1,951.94	£2,342.33
1200 x 900	Left Hand	1160 - 1175 & 860 - 875	DXPDB	DXP129PAL	£2,168.82	£2,602.58
1200 x 900	Right Hand	1160 - 1175 & 860 - 875	DXPDB	DXP129PAR	£2,168.82	£2,602.58

Please note: Door aperture/projection is 660mm - enclosure size required is achieved by size of Neo Panels (this is reflected in Order Codes).

Please find the Tray information on page 40.

Colour hardware



Polished Chrome

Hinged Door

TOTAL HEIGHT











8mm Corner Fitting - outward opening only

Description	Size (mm)	Adjustment (mm)	Aperture (mm)	Code	RRP (ex VAT)	RRP (inc VAT)
Hinged Door for Corner	760	_	700	KL7613C	£731.09	£877.30
Hinged Door for Corner	800	_	740	KL813C	£742.95	£891.53
Hinged Door for Corner	900	_	840	KL913C	£754.86	£905.83
Hinged Door for Corner	1000	_	940	KL1013C	£766.73	£920.08
Side Panel	760	733 - 747	_	KR7613	£731.09	£877.30
Side Panel	800	773 - 787	_	KR813	£742.95	£891.53
Side Panel	900	873 - 887	_	KR913	£754.86	£905.83
Side Panel	1000	973 - 987	_	KR1013	£766.73	£920.08

10mm Corner Fitting - outward opening only

Hinged Door for Corner	760	_	700	TL7613C	£771.69	£926.03
Hinged Door for Corner	800	_	740	TL813C	£784.23	£941.07
Hinged Door for Corner	900	_	840	TL913C	£796.79	£956.15
Hinged Door for Corner	1000	_	940	TL1013C	£809.34	£971.21
Side Panel	760	733 - 747	_	TR7613	£771.69	£926.03
Side Panel	800	773 - 787	_	TR813	£784.23	£941.07
Side Panel	900	873 - 887	_	TR913	£796.79	£956.15
Side Panel	1000	973 - 987	_	TR1013	£809.34	£971.21

Please note:

Liberty corner products are designed to be installed onto Roman standard trays and wet room floors. In the case of a tray installation; the tiles must not encroach the tray apron by more than 10mm.

The adjustment range stated is the min-max product size.

Lead time of 3-4 weeks.



Please note: Lead time of 3-4 weeks.

8mm Alcove Fitting - outward opening only

Description	Size (mm)	Adjustment (mm)	Aperture (mm)	Code	RRP (ex VAT)	RRP (inc VAT)
Hinged Door for Alcove	760	735 - 745	680	KL7613	£903.02	£1,083.62
Hinged Door for Alcove	800	775 - 785	720	KL813	£911.90	£1,094.28
Hinged Door for Alcove	900	875 - 885	820	KL913	£921.43	£1,105.72
Hinged Door for Alcove	1000	975 - 985	920	KL1013	£930.55	£1,116.66

10mm Alcove Fitting - outward opening only

Hinged Door for Alcove	760	735 - 745	680	TL7613	£981.56	£1,177.87
Hinged Door for Alcove	800	775 - 785	720	TL813	£991.57	£1,189.88
Hinged Door for Alcove	900	875 - 885	820	TL913	£1,001.56	£1,201.87
Hinged Door for Alcove	1000	975 - 985	920	TL1013	£1,011.46	£1,213.75

Colour options for hardware



Polished Chrome

add S to codes



add B to codes



add BR to codes





Polished Nickel add PN to codes

Brushed Nickel add N to codes

Hinged Door with In-line Panel

TOTAL HEIGHT



Please note:

Liberty corner products are designed to be installed onto Roman standard trays and wet room floors. In the case of a tray installation; the tiles must not encroach the tray apron by more than 15mm.

The adjustment range stated is the min-max product size.











8mm Corner Fitting

Size (mm)	Adjustment Side Panel (mm)	Aperture (mm)	Door Code	In-line Panel Code	Side Panel Code	RRP (ex VAT)	RRP (inc VAT)
1000 x 800	763 - 777	630	KL1HDR13	KL1HR1013	KHR813	£1,723.66	£2,068.39
1000 x 900	863 - 877	630	KL1HDR13	KL1HR1013	KHR913	£1,783.11	£2,139.73
1200×800	763 - 777	630	KL1HDR13	KL1HR1213	KHR813	£1,901.97	£2,282.36
1200 x 900	863 - 877	630	KL1HDR13	KL1HR1213	KHR913	£1,961.42	£2,353.70
1400×800	763 - 777	630	KL1HDR13	KL1HR1413	KHR813	£1,961.42	£2,353.71
1400 x 900	863 - 877	630	KL1HDR13	KL1HR1413	KHR913	£2,020.87	£2,425.04
1600 x 800	763 - 777	630	KL1HDR13	KL1HR1613	KHR813	£2,139.72	£2,567.67

10mm Corner Fitting

1000 x 800	763 - 777	630	TL1HDR13	TL1HR1013	THR813	£1,819.46	£2,183.35
1000 x 900	863 - 877	630	TL1HDR13	TL1HR1013	THR913	£1,882.18	£2,258.62
1200×800	763 - 777	630	TL1HDR13	TL1HR1213	THR813	£2,007.67	£2,409.21
1200 x 900	863 - 877	630	TL1HDR13	TL1HR1213	THR913	£2,070.40	£2,484.48
1400×800	763 - 777	630	TL1HDR13	TL1HR1413	THR813	£2,070.41	£2,484.49
1400 x 900	863 - 877	630	TL1HDR13	TL1HR1413	THR913	£2,133.14	£2,559.76
1600 x 800	763 - 777	630	TL1HDR13	TL1HR1613	THR813	£2,258.63	£2,710.36



8mm Alcove Fitting

Size (mm)	Adjustment (mm)	Aperture (mm)	Door Code	In-line Panel Code	RRP (ex VAT)	RRP (inc VAT)
760	733 - 747	495	KL1HD213	KL1H7613	£1,100.25	£1,320.31
800	773 - 787	495	KL1HD213	KL1H813	£1,111.48	£1,333.77
900	873 - 887	635	KL1HD13	KL1H913	£1,122.71	£1,347.25
1000	973 - 987	635	KL1HD13	KL1H1013	£1,234.98	£1,481.98
1200	1173 - 1187	635	KL1HD13	KL1H1213	£1,347.25	£1,616.70
1400	1373 - 1387	635	KL1HD13	KL1H1413	£1,459.52	£1,751.42
1600	1573 - 1587	635	KL1HD13	KL1H1613	£1,571.78	£1,886.13

10mm Alcove Fitting

760	733 - 747	495	TL1HD213	TL1H7613	£1,194.66	£1,433.59
800	773 - 787	495	TL1HD213	TL1H813	£1,254.77	£1,505.73
900	873 - 887	635	TL1HD13	TL1H913	£1,314.90	£1,577.88
1000	973 - 987	635	TL1HD13	TL1H1013	£1,380.26	£1,656.32
1200	1173 - 1187	635	TL1HD13	TL1H1213	£1,505.74	£1,806.89
1400	1373 - 1387	635	TL1HD13	TL1H1413	£1,631.22	£1,957.46
1600	1573 - 1587	635	TL1HD13	TL1H1613	£1,756.70	£2,108.04













Polished Chrome add S to codes

Matt Black add B to codes

Brushed Brass add BR to codes

Polished Nickel add PN to codes

Brushed Nickel add N to codes

Hinged Door with In-line Panel and Fluted Glass



Liberty corner products are designed to be installed onto Roman standard trays and wet room floors. In the case of a tray installation; the tiles must not encroach the tray apron by more than 15mm.

The adjustment range stated is the min-max product size.







Alcove Fitting

Size (mm)	Adjustment (mm)	Aperture (mm)	Door Code*	In-line Panel Code*	RRP (ex VAT)	RRP (inc VAT)
1200	1173 - 1187	635	KL1HDF	KL1H12F	£2,115.05	£2,538.05
1400	1373 - 1387	635	KL1HDF	KL1H14F	£2,294.96	£2,753.96
1600	1573 - 1587	635	KL1HDF	KL1H16F	£2,471.48	£2,965.78

Corner Fitting

Size (mm)	Adjustment (mm)	Aperture (mm)	Door Code*	In-line Panel Code*	Side Panel Code*	RRP (ex VAT)	RRP (inc VAT)
1200 x 800	763 - 777	630	KL1HDRF	KL1HR12F	KHR8F	£3,148.10	£3,777.72
1200 x 900	863-877	630	KL1HDRF	KL1HR12F	KHR9F	£3,248.71	£3,898.45
1400 x 800	763 - 777	630	KL1HDRF	KL1HR14F	KHR8F	£3,246.51	£3,895.81
1400 x 900	863-877	630	KL1HDRF	KL1HR14F	KHR9F	£3,347.12	£4,016.54
1600×800	763 - 777	630	KL1HDRF	KL1HR16F	KHR8F	£3,541.63	£4,249.95
1600 x 900	863-877	630	KL1HDRF	KL1HR16F	KHR9F	£3,642.24	£4,370.68

*Please note: Handing must be specified for the correct codes to be ordered, add L or R after Door, In-line and Side Panel code, Left as L, Right as R. Then add your preferred colour letter to codes.

Colour options for hardware







Matt Black add B to codes



Brushed Brass add BR to codes



Polished Nickel add PN to codes



Brushed Nickel add N to codes

Black Grid Hinged Door with In-line Panel





Liberty corner products are designed to be installed onto Roman standard trays and wet room floors. In the case of a tray installation; the tiles must not encroach the tray apron by more than 10mm.

The adjustment range stated is the min-max product size.

All colours are available on request.







Corner Fitting

Size (mm)	Adjustment (mm)	Aperture (mm)	Door Code*	In-line Panel Code*	Side Panel Code*	RRP (ex VAT)	RRP (inc VAT)
1000 x 800	773 - 787	630	TL1HDRBGB	TL1HR10BGB	THR8BGB	£2,164.54	£2,597.44
1000 x 900	873 - 887	630	TL1HDRBGB	TL1HR10BGB	THR9BGB	£2,239.17	£2,687.01
1200 x 800	773 - 787	630	TL1HDRBGB	TL1HR12BGB	THR8BGB	£2,388.44	£2,866.13
1200 x 900	873 - 887	630	TL1HDRBGB	TL1HR12BGB	THR9BGB	£2,463.08	£2,955.69
1400 x 800	773 - 787	630	TL1HDRBGB	TL1HR14BGB	THR8BGB	£2,463.08	£2,955.70
1400 x 900	873 - 887	630	TL1HDRBGB	TL1HR14BGB	THR9BGB	£2,537.72	£3,045.27
1600×800	773 - 787	630	TL1HDRBGB	TL1HR16BGB	THR8BGB	£2,687.00	£3,224.39
1600 x 900	873 - 887	630	TL1HDRBGB	TL1HR16BGB	THR9BGB	£2,761.63	£3,313.96

Alcove Fitting

Size (mm)	Adjustment (mm)	Aperture (mm)	Door Code*	In-line Panel Code*	RRP (ex VAT)	RRP (inc VAT)
760	733 - 747	495	TL1HD2BGB	TL1H76BGB	£1,421.22	£1,705.46
800	773 - 787	495	TL1HD2BGB	TL1H8BGB	£1,492.74	£1,791.29
900	873 - 887	635	TL1HDBGB	TL1H9BGB	£1,564.27	£1,877.13
1200	1173 - 1187	635	TL1HDBGB	TL1H12BGB	£1,791.31	£2,149.57

*Please note: Handing must be specified for the correct codes to be ordered, add L or R after Door, In-line and Side Panel code, Left as L, Right as R.

Hinged Door with Hinged In-line Panel

TOTAL HEIGHT



Liberty corner products are designed to be installed onto Roman standard trays and wet room floors. In the case of a tray installation; the tiles must not encroach the tray apron by more than 10mm.

The adjustment range stated is the min-max product size.



8mm Corner Fitting - outward opening only

Size (mm)	Adjustment Door and In-Line Panel (mm)		Aperture (mm)	Door Code	In-line Panel Code	Side Panel Code	RRP (ex VAT)	RRP (inc VAT)
1000×760	973 - 987	733 - 747	740	KL2HDR13	KL2HR1013	K1R7613	£1,735.85	£2,083.02
1000×800	973 - 987	773-787	740	KL2HDR13	KL2HR1013	K1R813	£1,795.30	£2,154.36
1000 x 900	973-987	873-887	740	KL2HDR13	KL2HR1013	K1R913	£1,854.72	£2,225.66
1000 x 1000	973-987	973 - 987	740	KL2HDR13	KL2HR1013	K1R1013	£1,973.62	£2,368.35
1200×760	1173 - 1187	733-747	740	KL2HDR13	KL2HR1213	K1R7613	£1,925.76	£2,310.91
1200×800	1173 - 1187	773-787	740	KL2HDR13	KL2HR1213	K1R813	£1,985.21	£2,382.25
1200 x 900	1173 - 1187	873-887	740	KL2HDR13	KL2HR1213	K1R913	£2,044.63	£2,453.56
1200 x 1000	1173 - 1187	973-987	740	KL2HDR13	KL2HR1213	K1R1013	£2,163.53	£2,596.24

10mm Corner Fitting - outward opening only

1000×760	973-987	733 - 747	740	TL2HDR13	TL2HR1013	T1R7613	£1,832.26	£2,198.72
1000×800	973 - 987	773 - 787	740	TL2HDR13	TL2HR1013	T1R813	£1,895.02	£2,274.02
1000×900	973-987	873-887	740	TL2HDR13	TL2HR1013	T1R913	£1,957.75	£2,349.30
1000 x 1000	973-987	973 - 987	740	TL2HDR13	TL2HR1013	T1R1013	£2,083.25	£2,499.90
1200×760	1173 - 1187	733-747	740	TL2HDR13	TL2HR1213	T1R7613	£2,032.74	£2,439.29
1200×800	1173 - 1187	773-787	740	TL2HDR13	TL2HR1213	T1R813	£2,095.49	£2,514.59
1200 x 900	1173 - 1187	873-887	740	TL2HDR13	TL2HR1213	T1R913	£2,158.23	£2,589.87
1200 x 1000	1173 - 1187	973-987	740	TL2HDR13	TL2HR1213	T1R1013	£2,283.72	£2,740.47



8mm Alcove Fitting - inward or outward opening

Size (mm)	Adjustment (mm)	Aperture (mm)	Door Code	In-line Panel Code	RRP (ex VAT)	RRP (inc VAT)
1000	973 - 987	700	KL2HD13	KL2H1013	£1,322.63	£1,587.16
1200	1173 - 1187	700	KL2HD13	KL2H1213	£1,434.94	£1,721.93

10mm Alcove Fitting - inward or outward opening

1000	973 - 987	700	TL2HD13	TL2H1013	£1,470.13	£1,764.15
1200	1173 - 1187	700	TL2HD13	TL2H1213	£1,603.78	£1,924.54







Matt Black add B to codes



Brushed Brass add BR to codes



Polished Nickel add PN to codes



Brushed Nickel add N to codes

Hinged Door with Two in-line Panels

TOTAL HEIGHT



Liberty corner products are designed to be installed onto Roman standard trays and wet room floors. In the case of a tray installation; the tiles must not encroach the tray apron by more than 15mm.

The adjustment range stated is the min-max product size.









8mm Corner Fitting

Size (mm)	Adjustment Door and In-Line Panel (mm)		Aperture (mm)	Door Code	In-line Panel Code	Side Panel Code	RRP (ex VAT)	RRP (inc VAT)
1200×800	1163 - 1177	763-777	620	KLHDR13	KLHR1213	KHR813	£1,984.51	£2,381.42
1200 x 900	1163 - 1177	863-877	620	KLHDR13	KLHR1213	KHR913	£2,043.96	£2,452.75
1400×800	1363-1377	763-777	620	KLHDR13	KLHR1413	KHR813	£2,047.87	£2,457.44
1400 x 900	1363-1377	863-877	620	KLHDR13	KLHR1413	KHR913	£2,107.31	£2,528.78
1600×800	1563-1577	763-777	620	KLHDR13	KLHR1613	KHR813	£2,237.78	£2,685.34
1600 x 900	1563-1577	863-877	620	KLHDR13	KLHR1613	KHR913	£2,297.23	£2,756.67

10mm Corner Fitting

1200×800	1163 - 1177	763-777	620	TLHDR13	TLHR1213	THR813	£2,094.79	£2,513.75
1200×900	1163 - 1177	863-877	620	TLHDR13	TLHR1213	THR913	£2,157.52	£2,589.03
1400×800	1363 - 1377	763-777	620	TLHDR13	TLHR1413	THR813	£2,161.65	£2,593.99
1400×900	1363 - 1377	863-877	620	TLHDR13	TLHR1413	THR913	£2,224.38	£2,669.26
1600 x 800	1563 - 1577	763-777	620	TLHDR13	TLHR1613	THR813	£2,362.12	£2,834.54
1600 x 900	1563-1577	863-877	620	TLHDR13	TLHR1613	THR913	£2,424.85	£2,909.82



8mm Alcove Fitting

Size (mm)	Adjustment (mm)	Aperture (mm)	Door Code	In-line Panel Code	RRP (ex VAT)	RRP (inc VAT)
1200	1166 - 1194	635	KLHD13	KLH1213	£1,434.94	£1,721.93
1400	1366 - 1394	635	KLHD13	KLH1413	£1,554.55	£1,865.46
1600	1566 - 1594	635	KLHD13	KLH1613	£1,674.11	£2,008.94

10mm Alcove Fitting

Size (mm)	Adjustment (mm)	Aperture (mm)	Door Code	In-line Panel Code	RRP (ex VAT)	RRP (inc VAT)
1200	1166 - 1194	635	TLHD13	TLH1213	£1,603.78	£1,924.53
1400	1366 - 1394	635	TLHD13	TLH1413	£1,737.43	£2,084.92
1600	1566 - 1594	635	TLHD13	TLH1613	£1,871.07	£2,245.29







Matt Black add B to codes



Brushed Brass add BR to codes



Polished Nickel



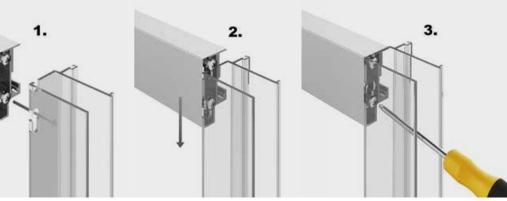
Brushed Nickel



FastFix Assembly

Included on Roman Sliding Door Enclosures

The FastFix Assembly system is designed so that the final mainframe installation is a 'slot and tighten' exercise, which can be done literally in seconds. Consequently, the main profiles effortlessly link together as the structure is assembled onsite. As much of the process as possible is now preassembled in the Roman factory to ensure that the final installation in the bathroom is simple, quick and easy.









Sliding Door











TOTAL HEIGHT



Size (mm)	Adjustment (mm)	Aperture (mm)	Door Code	RRP (ex VAT)	RRP (inc VAT)
1200	1150 - 1190	470	N2T1213	£1,022.26	£1,226.72
1400	1350 - 1390	570	N2T1413	£1,054.09	£1,264.90
1500	1450 - 1490	620	N2T1513	£1,063.96	£1,276.76
1700	1650 - 1690	720	N2T1713	£1,085.18	£1,302.22

Corner Fitting

Size (mm)	Adjustment Door (mm)	Adjustment Side Panel (mm)	Aperture (mm)	Door Code	Side Panel Code	RRP (ex VAT)	RRP (inc VAT)
1200 x 800	1170 - 1190	755 - 775	470	N2T1213	N2GL813	£1,497.38	£1,796.85
1200 x 900	1170 - 1190	855 - 875	470	N2T1213	N2GL913	£1,536.54	£1,843.84
1400 x 800	1370 - 1390	755 - 775	570	N2T1413	N2GL813	£1,529.20	£1,835.04
1400 x 900	1370 - 1390	855 - 875	570	N2T1413	N2GL913	£1,568.36	£1,882.03
1500 x 800	1470 - 1490	755 - 775	620	N2T1513	N2GL813	£1,539.08	£1,846.89
1500 x 900	1470 - 1490	855 - 875	620	N2T1513	N2GL913	£1,578.24	£1,893.88
1700 x 800	1670 - 1690	755 - 775	720	N2T1713	N2GL813	£1,560.30	£1,872.35
1700 x 900	1670 - 1690	855 - 875	720	N2T1713	N2GL913	£1,599.46	£1,919.35

Description	Height (mm)	Adds Extra	Code*	RRP (ex VAT)	RRP (inc VAT)
Extension Profile	1950	35	VZEX2	£95.43	£114.51

*Please note: Only used for Polished Chrome and Matt Black.







Polished Chrome Matt Black add S to codes add B to codes

: Bru es **add** I

Brushed Brass add BBR to codes

Curved Quadrant Door















Size (mm)	Adjustment (mm)	Aperture (mm)	Code	RRP (ex VAT)	RRP (inc VAT)
900 x 900	855 - 875	430	N2SQ913	£1,280.64	£1,536.77
800 x 900	755 - 775 & 855 - 875	430	N2SQ8913	£1,280.64	£1,536.77
800 x 1000	755 - 775 & 955 - 975	430	N2SQ81013	£1,487.39	£1,784.86
800 x 1200	755 - 775 & 1155 - 1175	430	N2SQ81213	£1,551.02	£1,861.23
900 x 1200	855 - 875 & 1155 - 1175	430	N2SQ91213	£1,614.64	£1,937.56

Colour options for hardware







Polished Chrome add S to codes

Matt Black add B to code

Brushed Brass add BBR to code

Hinged Door with In-line Panel













Corner Fitting

Size (mm)	Adjustment (mm) Door and In-Line Panel	Adjustment Side Panel (mm)	Aperture (mm)	Door Code	In-line Panel Code	Side Panel Code	RRP (ex VAT)	RRP (inc VAT)
1000 x 800	955 - 975	755 - 775	610	NL2HDR13	NL2HR1013	N2R813	£1,674.73	£2,009.67
1000 x 900	955 - 975	855 - 875	610	NL2HDR13	NL2HR1013	N2R913	£1,713.89	£2,056.67
1200 x 800	1155 - 1175	755 - 775	610	NL2HDR13	NL2HR1213	N2R813	£1,743.45	£2,092.13
1200 x 900	1155 - 1175	855 - 875	610	NL2HDR13	NL2HR1213	N2R913	£1,782.61	£2,139.13

Alcove Fitting

Size (mm)	Adjustment (mm)	Aperture (mm)	Door Code	In-line Panel Code	RRP (ex VAT)	RRP (inc VAT)
1000	950 - 990	610	NL2HD13	NL2H1013	£1,199.62	£1,439.54
1200	1150 - 1190	610	NL2HD13	NL2H1213	£1,268.33	£1,522.00







Polished Chrome

Matt Black add B to codes

Brushed Brass

Hinged Door with Two In-line Panels

TOTAL HEIGHT 1950 mm











Alcove Fitting

Size (mm)	Adjustment (mm)	Aperture (mm)	Door Code	In-line Panel Code	RRP (ex VAT)	RRP (inc VAT)
1200	1150 - 1190	630	NLHD13	NLH1213	£1,408.00	£1,689.60
1400	1350 - 1390	630	NLHD13	NLH1413	£1,474.00	£1,768.80
1600	1550 - 1590	630	NLHD13	NLH1613	£1,540.00	£1,848.00

Corner Fitting

Size (mm)	Adjustment (mm) Door and In-Line Panel	Adjustment Side Panel (mm)	Aperture (mm)	Door Code	In-line Panel Code	Side Panel Code	RRP (ex VAT)	RRP (inc VAT)
1200 x 800	1155 - 1175	755 - 775	630	NLHDR13	NLHR1213	N3R813	£1,883.12	£2,259.74
1200 x 900	1155 - 1175	855 - 875	630	NLHDR13	NLHR1213	N3R913	£1,922.28	£2,306.73
1400 x 800	1355 - 1375	755 - 775	630	NLHDR13	NLHR1413	N3R813	£1,949.12	£2,338.94
1400 x 900	1355 - 1375	855 - 875	630	NLHDR13	NLHR1413	N3R913	£1,988.28	£2,385.93
1600×800	1555 - 1575	755 - 775	630	NLHDR13	NLHR1613	N3R813	£2,015.12	£2,418.14
1600 x 900	1555 - 1575	855 - 875	630	NLHDR13	NLHR1613	N3R913	£2,054.28	£2,465.13

Based on perception only - on the 1600mm corner units it may be necessary to install the bracing bar on the in-line panel (door closing side) back to wall to minimise panel movement.

Colour options for hardware









Polished Chrome add S to codes

Matt Black add B to codes

Brushed Brass add BBR to codes

Pivot Door













Corner Fitting

Description	Size (mm)	Adjustment (mm)	Aperture (mm)	Code	RRP (ex VAT)	RRP (inc VAT)
Door	760	715 - 735	630	N2F7613C	£734.15	£880.98
Door	800	755 - 775	670	N2F813C	£734.15	£880.98
Door	900	855 - 875	770	N2F913C	£791.37	£949.65
Side Panel	760	715 - 735	-	N2R7613	£475.11	£570.13
Side Panel	800	755 - 775	-	N2R813	£475.11	£570.13
Side Panel	900	855 - 875	-	N2R913	£514.27	£617.13

Alcove Fitting

Size (mm)	Adjustment (mm)	Aperture (mm)	Code	RRP (ex VAT)	RRP (inc VAT)
760	710 - 750	600	N2F7613	£734.15	£880.98
800	750 - 790	640	N2F813	£734.15	£880.98
900	850 - 890	740	N2F913	£791.37	£949.65





Polished Chrome add S to codes

Matt Black add B to codes

Pivot Door with In-line panel

TOTAL HEIGHT











Corner Fitting

Size (mm)	Adjustment (mm) Door and In-Line Panel	Adjustment Side Panel (mm)	Aperture (mm)	Door Code	In-line Panel Code	Side Panel Code	RRP (ex VAT)	RRP (inc VAT)
1000 x 800	957 - 977	755 - 775	585	N2F1HDR13	N2HR1013	N2HR813	£1,565.67	£1,878.81
1000 x 900	957 - 977	855 - 875	585	N2F1HDR13	N2HR1013	N2HR913	£1,604.83	£1,925.80
1200×800	1157 - 1177	755 - 775	585	N2F1HDR13	N2HR1213	N2HR813	£1,628.13	£1,953.76
1200 x 900	1157 - 1177	855 - 875	585	N2F1HDR13	N2HR1213	N2HR913	£1,667.29	£2,000.75
1400 x 800	1357 - 1377	755 - 775	640	N2F2HDR13	N2HR1413	N2HR813	£1,691.77	£2,030.12
1400 x 900	1357 - 1377	855 - 875	640	N2F2HDR13	N2HR1413	N2HR913	£1,730.93	£2,077.11
1500 x 800	1457 - 1477	755 - 775	640	N2F2HDR13	N2HR1513	N2HR813	£1,755.38	£2,106.46
1500 x 900	1457 - 1477	855 - 875	640	N2F2HDR13	N2HR1513	N2HR913	£1,794.54	£2,153.45

Alcove Fitting

Size (mm)	Adjustment (mm)	Aperture (mm)	Door Code	In-line Panel Code	RRP (ex VAT)	RRP (inc VAT)
1000	953 - 993	585	N2F1HD13	N2H1013	£1,090.56	£1,308.67
1200	1153 - 1193	585	N2F1HD13	N2H1213	£1,153.02	£1,383.62
1400	1353 - 1393	640	N2F2HD13	N2H1413	£1,216.66	£1,459.99
1500	1453 - 1493	640	N2F2HD13	N2H1513	£1,280.27	£1,536.32

Colour options for hardware





Polished Chrome add S to codes

Matt Black add B to codes

Walk-in Shower Enclosure Bath replacement















Panels

Description	Fixed Panel (mm)	Adjustment (mm)	Aperture (mm)	Code	RRP (ex VAT)	RRP (inc VAT)
Curved Panel	1202	25	478	V8C13S	£800.00	£960.00
Curved Panel + 1 Side Panel	1202	25	456	V8CG13S	£1,150.00	£1,380.00
Curved Panel + Return Panel	1202	25	456	V8CGM13S	£1,150.00	£1,380.00
Curved Panel + 2 Side Panels	1202	25	456	V8CGR13S	£1,500.00	£1,800.00

Trays

Width (mm)	Depth (mm)	Height (mm)	Handing	Code	RRP (ex VAT)	RRP (inc VAT)
1700	700	50	Left Hand	RCG177L	£554.18	£665.02
1700	700	50	Right Hand	RCG177R	£554.18	£665.02

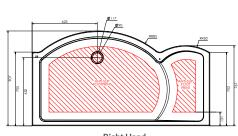
Colour hardware



Polished Chrome

Tray Colour Finish

White



Right Hand

Bi-Fold Door Framed

TOTAL HEIGHT 1950 mm

TOTAL HEIGHT

1967 mm



GLASS 6 Millimetres









Corner Fitting

Description	Size (mm)	Adjustment (fmm)	Aperture (mm)	Code	RRP (ex VAT)	RRP (inc VAT)
Bi-Fold Door	760	730-750	400	N3V7613	£899.98	£1,079.97
Bi-Fold Door	800	770-790	440	N3V813	£899.98	£1,079.97
Bi-Fold Door	900	870-890	540	N3V913	£966.92	£1,160.31
Bi-Fold Door	1000	970-990	640	N3V1013	£1,033.88	£1,240.65
Bi-Fold Door	1200	1170-1190	840	N3V1213	£1,167.88	£1,401.45
Side Panel	800	755-775	-	N2GL813	£475.11	£570.13
Side Panel	900	855-875	-	N2GL913	£514.27	£617.13

Alcove Fitting

Description	Size (mm)	Adjustment (mm)	Aperture (mm)	Code	RRP (ex VAT)	RRP (inc VAT)
Bi-Fold Door	760	710-750	400	N3V7613	£899.98	£1,079.97
Bi-Fold Door	800	750-790	440	N3V813	£899.98	£1,079.97
Bi-Fold Door	900	850-890	540	N3V913	£966.92	£1,160.31
Bi-Fold Door	1000	950-990	640	N3V1013	£1,033.88	£1,240.65
Bi-Fold Door	1200	1150-1190	840	N3V1213	£1,167.88	£1,401.45

Colour options for hardware





Polished Chrome $\operatorname{\mathsf{add}} S$ to codes

Matt Black add B to codes

Bi-Fold Door Frameless









Corner Fitting

Description	Size (mm)	Adjustment (mm)	Aperture (mm)	Code	RRP (ex VAT)	RRP (inc VAT)
Bi-Fold Door	760	715 - 735	620	N2V7613C	£899.98	£1,079.97
Bi-Fold Door	800	755 - 775	660	N2V813C	£899.98	£1,079.97
Bi-Fold Door	900	855 - 875	760	N2V913C	£966.92	£1,160.31
Bi-Fold Door	1000	955 - 975	860	N2V1013C	£1,033.88	£1,240.65
Side Panel*	760	715 - 735	-	N2R7613	£475.11	£570.13
Side Panel*	800	755 - 775	-	N2R813	£475.11	£570.13
Side Panel*	900	855 - 875	-	N2R913	£514.27	£617.13
Side Panel*	1000	955 - 975	-	N2R1013	£557.84	£669.41

^{*} Side Panel supplied with optional brace bar

Alcove Fitting

Description	Size (mm)	Adjustment (mm)	Aperture (mm)	Code	RRP (ex VAT)	RRP (inc VAT)
Bi-Fold Door	760	710 - 750	590	N2V7613	£899.98	£1,079.97
Bi-Fold Door	800	750 - 790	630	N2V813	£899.98	£1,079.97
Bi-Fold Door	900	850 - 890	730	N2V913	£966.92	£1,160.31
Bi-Fold Door	1000	950 - 990	830	N2V1013	£1,033.88	£1,240.65





Polished Chrome add S to codes

Matt Black add B to codes

Embrace Collections

Sliding Door















Corner or Alcove Fitting

Size (mm)	Adjustment (mm)	Aperture (mm)	Code	RRP (ex VAT)	RRP (inc VAT)
1000	950 - 1000	350	ET1013S	£698.37	£838.04
1100	1050 - 1100	400	ET1113S	£728.73	£874.47
1200	1150 - 1200	450	ET1213S	£759.09	£910.91
1400	1350 - 1400	550	ET1413S	£793.79	£952.55
1700	1650 - 1700	700	ET1713S	£825.61	£990.73

Colour hardware



Polished Chrome

Pivot Door















Corner or Alcove Fitting

Size (mm)	Adjustment (mm)	Aperture (mm)	Code	RRP (ex VAT)	RRP (inc VAT)
760	715 - 760	455	EF7613S	£691.25	£829.50
800	755 - 800	495	EF13S	£691.25	£829.50
900	855 - 900	595	EF913S	£747.41	£896.89

Colour hardware



Polished Chrome

Bi-Fold Door















Corner or Alcove Fitting

Size (mm)	Adjustment (mm)	Aperture (mm)	Code	RRP (ex VAT)	RRP (inc VAT)	
760	715 - 760	470	EV7613S	£762.14	£914.56	
800	755 - 800	510	EV13S	£762.14	£914.56	
900	855 - 900	610	EV913S	£831.67	£998.00	
1000	955 - 1000	710	EV1013S	£901.18	£1081.41	
1200	1155 - 1200	910	EV1213S	£929.25	£1,115.10	

Colour hardware



Polished Chrome

Side Panels, In-line Panels & Neo-angle Panels

TOTAL HEIGHT 1900 mm



Colour hardware



Polished Chrome

GLASS	GLASS	GLASS	TRUELIFE	REVERSIBL
6 Millimetres	8 Millimetres	ULTRA CARE PROMAN	LIFETIME GUARANTEE	

6mm Glass Thickness

Description	Size (mm)	Adjustment (mm)	Product Suitability Code	Code	RRP (ex VAT)	RRP (inc VAT)
Side Panel	700	660 - 685	EF/EV/ET	EGL713S	£406.44	£487.73
Side Panel	760	720 - 745	EF/EV/ET	EGL7613S	£406.44	£487.73
Side Panel	800	760 - 785	EF/EV/ET	EGL813S	£406.44	£487.73
Side Panel	900	860 - 885	EF/EV/ET	EGL913S	£442.21	£530.65
Side Panel	1000	960 - 985	EF/EV/ET	EGL1013S	£479.15	£574.98

8mm Glass Thickness

Description	Size (mm)	Adjustment (mm)	Product Suitability Code	Code	RRP (ex VAT)	RRP (inc VAT)
In-Line Panel	200	950 - 1000	EF76/EV76	EHL213S	£400.84	£481.01
In-Line Panel	300	1050 - 1100	EF76/EV76	EHL313S	£400.84	£481.01
In-Line Panel	400	1145 - 1195	EF/EV	EHL413S	£400.84	£481.01
In-Line Panel	800	1532 - 1582	EV9/EF9	EHL813S	£443.27	£531.92
Neo Panel Pack	900 x 900	17 each side	EV76/EF76	EP913S*	£662.83	£795.39
Neo Panel Pack	1200 x 900	17 each side	EV76/EF76	EP1213S*	£709.71	£851.65

^{*}For use with Bi-fold and Pivot Doors

Please note that other configurations are available for In-Line Panels.

Contact Customer Services 01325 328033

Extension profile

Description	Size (mm)	Adjustment (mm)	Product Suitability Code	Code	RRP (ex VAT)	RRP (inc VAT)
Extension profil	e 1900	35 (extra)	EF/EV/ET	EZEXS	£86.55	£103.86

Haven8 | Sliding Door

TOTAL HEIGHT 1950 mm













Size (mm)	Aperture (mm)	Adjustment (mm) Alcove Fitting	Adjustment (mm) Side Panel	Code	RRP (ex VAT)	RRP (inc VAT)
1000	360	940 - 990	957 - 1007	H4S10C*	£691.54	£829.85
1100	410	1040 - 1090	1057 - 1107	H4S11C*	£718.65	£862.38
1200	460	1140 - 1190	1157 - 1207	H4S12C*	£745.72	£894.87
1400	560	1340 - 1390	1357 - 1407	H4S14C	£772.95	£927.54
1500	610	1440 - 1490	1457 - 1507	H4S15C	£781.97	£938.36
1700	710	1640 - 1690	1657 - 1707	H4S17C	£855.20	£1,026.24

^{*} Available in Matt Black & Brushed Brass.

Colour options for hardware



add S to codes



add B to codes



add BR to codes

Please note:

Matt Black and Brushed Brass are available in Spring 2025

Haven8 | Level Access Sliding Door

TOTAL HEIGHT

TOTAL HEIGHT











Size (mm)	Aperture (mm)	Adjustment (mm) Alcove Fitting	Adjustment (mm) Side Panel	Code*	RRP (ex VAT)	RRP (inc VAT)
1000	360	940 - 990	957 - 1007	H4LEL10CS	£765.54	£918.65
1100	410	1040 - 1090	1057 - 1107	H4LEL11CS	£792.62	£951.14
1200	460	1140 - 1190	1157 - 1207	H4LEL12CS	£819.75	£983.70
1400	560	1340 - 1390	1357 - 1407	H4LEL14CS	£846.86	£1,016.23
1500	610	1440 - 1490	1457 - 1507	H4LEL15CS	£855.91	£1,027.09
1700	710	1640 - 1690	1657 - 1707	H4LEL17CS	£934.22	£1,121.06

Colour hardware



Polished Chrome

*Please note: Handing must be specified for the correct codes to be ordered. The Code shows Left side, to order right side, please change the L to R. eg e.g H4LEL10CS to H4LER10CS

Haven8 | One Door Quadrant

8 Millimetres









Description	Size (mm)	Aperture	Adjustment (mm)	Code	RRP (ex VAT)	RRP (inc VAT)
One Door Quadrant	800 x 800	425	750 - 775	H4SQ8C	£892.12	£1,070.55
One Door Quadrant	900 x 900	525	850 - 875	H4SQ9C**	£892.12	£1,070.55
One Door Offset Quadrant*	800 x 900	425	750 - 775 & 850 - 875	H4SQ89C	£993.11	£1,191.73
One Door Offset Quadrant*	800 x 1000	425	750 - 775 & 950 - 975	H4SQ810C**	£1,192.31	£1,430.77
One Door Offset Quadrant*	800 x 1200	425	750 - 775 & 1150 - 1175	H4SQ812C	£1,248.43	£1,498.12
One Door Offset Quadrant*	900 x 1200	525	850 - 875 & 1150 - 1175	H4SQ912C	£1,304.52	£1,565.43

^{*}Must specify handing of tray - For full list of tray sizes and options see page 40. N.B. The smaller panel will always be on the short side of the tray

** Available in Matt Black & Brushed Brass.

Colour options for hardware



add S to codes



add B to codes



add BR to codes

Please note:

Matt Black and Brushed Brass are available in Spring 2025



Haven8 | Two Door Quadrant

TOTAL HEIGHT

1950 mm



GL	ASS
THICH	NESS
(Σ.









Description	Size (mm)	Aperture (mm)	Adjustment (mm)	Code	RRP (ex VAT)	RRP (inc VAT)
Two Door Quadrant	800 x 800	330	750 - 775	H4Q8CS	£793.02	£951.62
Two Door Quadrant	900 x 900	500	850 - 875	H4Q9CS	£793.02	£951.62
Two Door Offset Quadrant*	800 x 900	420	750 - 775 & 850 - 875	H4Q89CS	£882.77	£1,059.32
Two Door Offset Quadrant*	800 x 1000	420	750 - 775 & 950 - 975	H4Q810CS	£985.66	£1,182.79
Two Door Offset Quadrant*	800 x 1200	420	750 - 775 & 1150 - 1175	H4Q812CS	£1,043.66	£1,252.39
Two Door Offset Quadrant*	900 x 1200	510	850 - 875 & 1150 - 1175	H4Q912CS	£1,101.60	£1,321.92

 $^{^*}$ Must specify handling of tray - For full list of tray sizes and options see page 40. N.B. The smaller panel will always be on the short side of the tray

Colour hardware



Polished Chrome

Haven8 | Pivot Door

TOTAL HEIGHT 1950 mm













Fully	7	ls	S	er	n	b	E	d	
	Е	a s	У	t o	l r	n s	† (αΙ	I

Size (mm)	Aperture (mm)	Adjustment (mm) Alcove Fitting	Adjustment (mm) Side Panel	Code	RRP (ex VAT)	RRP (inc VAT)
760	465	700 - 750	717 - 767	H4P76C*	£625.72	£750.87
800	505	740 - 790	757 - 807	H4P8C*	£625.72	£750.87
900	605	840 - 890	857 - 907	H4P9C*	£675.26	£810.31
1000	705	940 - 990	957 - 1007	H4P10C	£700.03	£840.04

^{*} Available in Matt Black & Brushed Brass.

Colour options for hardware



Polished Chrome







Brushed Brass add BR to codes

Please note:

Matt Black and Brushed Brass are available in Spring 2025

Haven8 | Bi-Fold Door

1950 mm

TOTAL HEIGHT













Size (mm)	Aperture (mm)	Adjustment (mm) Alcove Fitting	Adjustment (mm) Side Panel	Code	RRP (ex VAT)	RRP (inc VAT)
760	445	700 - 750	717 - 767	H4B76C*	£681.45	£817.74
800	485	740 - 790	757 - 807	H4B8C*	£681.45	£817.74
900	585	840 - 890	857 - 907	H4B9C*	£737.20	£884.64
1000	685	940 - 990	957 - 1007	H4B10C*	£799.20	£959.04
1200	885	1140 - 1190	1157 - 1207	H4B12C	£824.00	£988.80

^{*} Available in Matt Black & Brushed Brass.

Colour options for hardware



 $\operatorname{\mathsf{add}} \operatorname{\mathsf{S}} \operatorname{\mathsf{to}} \operatorname{\mathsf{codes}}$



add B to codes



Brushed Brass add BR to codes

Please note:

Matt Black and Brushed Brass are available in Spring 2025

Haven8 | Side Panels, In-line Panels, Extension Profile

TOTAL HEIGHT

TOTAL HEIGHT

1900 mm



(SLASS
TH	HICKNESS
	Q
	Millimotros







Description	Size (mm)	Adjustment (mm)	Code	RRP (ex VAT)	RRP (inc VAT)
Side Panel	700	640-690	H4R7C	£389.48	£467.37
Side Panel	760	710 - 735	H4R76C	£422.58	£507.10
Side Panel	800	750 - 775	H4R8C	£422.58	£507.10
Side Panel	900	850 - 875	H4R9C	£460.37	£552.44
Side Panel	1000	950 - 975	H4R10C	£496.77	£596.12
In-line Panel	200	+ 200mm to door sizes	H4HL2C	£352.34	£422.81
In-line Panel	300	+ 300mm to door sizes	H4HL3C	£387.54	£465.05
Extension Profile	1950 High	35mm extra	H4ZEX2	£106.62	£127.94
Mini-Extension Profile	1950 High	15mm extra	H4ZEX3	£91.17	£109.40

Colour options for hardware



add S to codes



add B to codes



add BR to codes

Please note

Matt Black and Brushed Brass are available in Spring 2025



The Ultimate Bathroom Protector on Glass

All glass surfaces have a non smooth finish which attracts the build-up of particles.

Ultra Care provides an invisible protective film which seamlessly seals the surface to ensure this build-up does not bond to the glass and the glass retains its optical clarity for lasting sparkle.



Haven6 Collections

Haven6 | Sliding Door













Size (mm)	Aperture (mm)	Adjustment (mm) Alcove Fitting	Adjustment (mm) Side Panel	Code	RRP (ex VAT)	RRP (inc VAT)
1000	390	940 - 990	966 - 1016	H3S10C*	£456.93	£548.32
1100	440	1040 - 1090	1066 - 1116	H3S11C*	£456.93	£548.32
1200	490	1140 - 1190	1166 - 1216	H3S12C*	£478.70	£574.44
1300	540	1240 - 1290	1266 - 1316	H3S13C	£500.46	£600.56
1400	590	1340 - 1390	1366 - 1416	H3S14C	£522.20	£626.64
1500	640	1440 - 1490	1466 - 1516	H3S15C	£543.96	£652.75
1600	690	1540 - 1590	1566 - 1616	H3S16C	£587.49	£704.99
1700	740	1640 - 1690	1666 - 1716	H3S17C	£630.99	£757.19

* Available in Matt Black & Brushed Brass. Colour options for hardware



add S to codes



add B to codes



Brushed Brass add BR to codes

24 | ROMAN Price Guide

Haven6 | Level Access Sliding Door

TOTAL HEIGHT 1900 mm











Size (mm)	Aperture (mm)	Adjustment (mm) Alcove Fitting	Adjustment (mm) Side Panel	Code	RRP (ex VAT)	RRP (inc VAT)
1000	390	940 - 990	976 - 1017	H3LEL10CS	£537.86	£645.43
1100	440	1040 - 1090	1076 - 1117	H3LEL11CS	£537.86	£645.43
1200	490	1140 - 1190	1176 - 1217	H3LEL12CS	£559.63	£671.55
1400	590	1340 - 1390	1376 - 1417	H3LEL14CS	£603.12	£723.75
1500	640	1440 - 1490	1476 - 1517	H3LEL15CS	£611.99	£734.39
1700	740	1640 - 1690	1676 - 1717	H3LEL17CS	£711.95	£854.34

Colour hardware



Polished Chrome

*Please note: Handing must be specified for the correct codes to be ordered. The Code shows Left side, to order right side, please change the L to R. eg e.g H3LEL10CS to H3LER10CS

Haven6 | Corner Entry















TOTAL HEIGHT 1900 mm

Polished Chro	m

Description	Size (mm)	Aperture (mm)	Adjustment (mm)	Code	RRP (ex VAT)	RRP (inc VAT)
Corner Entry	700 x 700	320	650 - 675	H3C7CS	£543.96	£652.75
Corner Entry	760 x 760	365	710 - 735	H3C76CS	£543.96	£652.75
Corner Entry	800×800	390	750 - 775	H3C8CS	£543.96	£652.75
Corner Entry	900 x 900	460	850 - 875	H3C9CS	£652.75	£783.31
Corner Entry	1000 x 1000	525	950 - 975	H3C10CS	£696.25	£835.50
Offset Corner Entry	700 x 900	395	650 - 675 & 850 - 875	H3C79CS	£630.99	£757.19
Offset Corner Entry	760 x 900	415	710 - 735 & 850 - 875	H3C769CS	£630.99	£757.19
Offset Corner Entry	760 x 1000	455	710 - 735 & 950 - 975	H3C7610CS	£652.75	£783.31
Offset Corner Entry	800 x 900	430	750 - 775 & 850 - 875	H3C89CS	£630.99	£757.19
Offset Corner Entry	800 x 1000	465	750 - 775 & 950 - 975	H3C810CS	£652.75	£783.31
Offset Corner Entry	800 x 1200	550	750 - 775 & 1150 - 1175	H3C812CS	£696.25	£835.50

Haven6 | One Door Quadrant











Size

900 x 900

900 x 800

1200 x 900

1000 x 1000



Aperture Adjustment

865 - 890

965 - 990

865 - 890 & 765 - 790

765 - 790 & 965 - 990

765 - 790 & 1165 - 1190

1165 - 1190 & 865 - 890

450

450

450

450

450

450

TOTAL HEIGHT 1900 mm

RRP (inc VAT)

£678.87

£966.05

£757.19

£861.62

£966.05

£966.05



1000 x 800 One Door Offset Quadrant* 1200 x 800

Colour options for hardware



Polished Chrome

add S to codes





*Must specify handing of tray - For full list of tray sizes and options see page 40. N.B. The smaller panel will always be on the short side of the tray

Code

H3SQ9C*

H3SQ10C

H3SQ98C

H3SQ810C*

H3SQ812C

H3SQ129C

RRP

(ex VAT)

£565.73

£805.05

£630.99

£718.02

£805.05

£805.05

Haven6 | Two Door Quadrant















Description	Size (mm)	Aperture (mm)	Adjustment (mm)	Code	RRP (ex VAT)	RRP (inc VAT)
Two Door Quadrant	800 x 800	380	765 - 790	H3Q8CS	£500.46	£600.56
Two Door Quadrant	900 x 900	510	865 - 890	H3Q9CS	£500.46	£600.56
Two Door Quadrant	1000 x 1000	510	965 - 990	H3Q10CS	£739.78	£887.74
Two Door Offset Quadrant*	900 x 800	450	865 - 890 & 765 - 790	H3Q98CS	£565.73	£678.87
Two Door Offset Quadrant*	1000×800	450	765 - 790 & 965 - 990	H3Q810CS	£652.75	£783.31
Two Door Offset Quadrant*	1200×800	450	765 - 790 & 1165 - 1190	H3Q812CS	£739.78	£887.74
Two Door Offset Quadrant*	1200 x 900	520	1165 - 1190 & 865 - 890	H3Q129CS	£739.78	£887.74

Colour hardware



*Must specify handing of tray - For full list of tray sizes and options see page 40. $\mbox{N.B.}$ The smaller panel will always be on the short side of the tray

Polished Chrome

Haven6 | Pivot Door















Size (mm)	Aperture (mm)	Adjustment (mm) Alcove Fitting	Adjustment (mm) Side Panel	Code	RRP (ex VAT)	RRP (inc VAT)
700	400	640 - 690	666 - 716	Н3Р7С	£391.64	£469.97
760	460	700 - 750	726 - 776	H3P76C*	£391.64	£469.97
800	500	740 - 790	766 - 816	H3P8C*	£391.64	£469.97
900	600	840 - 890	866 - 916	H3P9C*	£413.37	£496.05
1000	700	940 - 990	966 - 1016	H3P10C	£430.21	£516.26

^{*} Available in Matt Black & Brushed Brass.

Colour options for hardware







Polished Chrome Matt Black add S to codes add B to codes

Brushed Brass add BR to codes

Haven6 | Bi-Fold Door





4









Size (mm)	Aperture (mm)	Adjustment (mm) Alcove Fitting	Adjustment (mm) Side Panel	Code	RRP (ex VAT)	RRP (inc VAT)
760	435	700 - 750	730 - 780	H3B76C	£435.17	£522.20
800	475	740 - 790	770 - 820	H3B8C	£435.17	£522.20
900	575	840 - 890	870 - 920	Н3В9С	£456.93	£548.32
1000	675	940 - 990	970 - 1020	H3B10C	£500.46	£600.56

Colour options for hardware



add S to codes







Matt Black add B to codes Brushed Brass add BR to codes

Haven6 | Frameless Pivot Door

TOTAL HEIGHT





Outward opening only









Corner Fitting

Description	Size (mm)	Aperture (mm)	Adjustment (mm)	Code	RRP (ex VAT)	RRP (inc VAT)
Door	760	640	715 - 735	H3FPC76C	£541.43	£649.71
Door	800	680	755 - 775	H3FPC8C	£541.43	£649.71
Door	900	780	855 - 875	H3FPC9C	£570.00	£684.00
Side Panel	760		720 - 740	H3F1R76C	£362.86	£435.43
Side Panel	800		760 - 780	H3F1R8C	£362.86	£435.43
Side Panel	900		860 - 880	H3F1R9C	£377.14	£452.57

Alcove Fitting

Size (mm)	Aperture (mm)	Adjustment (mm)	Code	RRP (ex VAT)	RRP (inc VAT)
760	600	710 - 750	H3FP76C	£541.43	£649.71
800	640	750 - 790	H3FP8C	£541.43	£649.71
900	740	850 - 890	H3FP9C	£570.00	£684.00

Colour options for hardware





Polished Chrome add S to codes

Matt Black add B to codes

Haven6 | Frameless Pivot Door with In-Line Panel

TOTAL HEIGHT 1920 mm



Outward & Inward opening









Corner Fitting

Description	Size (mm)	Aperture (mm)	Adjustment (mm)	Code	RRP (ex VAT)	RRP (inc VAT)
Door	665	600	-	H3FP1C	£472.57	£567.09
In-Line Panel	335	-	960 - 980	H3FHR10C	£330.29	£396.34
In-Line Panel	535	-	1160 1180	H3FHR12C	£344.57	£413.49
In-Line Panel	735	-	1360 - 1380	H3FHR14C	£373.14	£447.77
In-Line Panel	835	-	1460 - 1480	H3FHR15C	£401.71	£482.06
Side Panel	800	-	760 - 780	H3F2R8C	£362.86	£435.43
Side Panel	900	-	860 - 880	H3F2R9C	£377.14	£452.57

Alcove Fitting

Description	Size (mm)	Aperture (mm)	Adjustment (mm)	Code	RRP (ex VAT)	RRP (inc VAT)
Door	665	600	-	H3FP1C	£472.57	£567.09
In-Line Panel	335	-	950 - 990	H3FH10C	£330.29	£396.34
In-Line Panel	535	-	1150 1190	H3FH12C	£344.57	£413.49
In-Line Panel	735	-	1350 - 1390	H3FH14C	£373.14	£447.77
In-Line Panel	835	-	1450 - 1490	H3FH15C	£401.71	£482.06





Polished Chrome add S to codes

Matt Black add B to codes

Haven & Haven Framed Collections

Haven6 | Side Panels, In-line Panels, Extension Profile

1900 mm



GLASS	GLASS	TRUELIFE	REVERSIB
6 Millimetres	ULTRA	LIFETIME GUARANTEE	

Description	Size (mm)	Adjustment (mm)	Code	RRP (ex VAT)	RRP (inc VAT)
Side Panel	700	665 - 690	H3R7C	£274.14	£328.97
Side Panel	760	725 - 750	H3R76C	£274.14	£328.97
Side Panel	800	765 - 790	H3R8C	£274.14	£328.97
Side Panel	900	865 - 890	H3R9C	£295.91	£355.09
Side Panel	1000	965 - 990	H3R10C	£316.15	£379.38
In-line Panel	200	+ 200mm to door sizes	H3HL2C	£274.14	£328.97
In-line Panel	300	+ 300mm to door sizes	H3HL3C	£274.14	£328.97
Extension Profile	1900 High	40mm extra	H3ZEX	£73.97	£88.76
Mini-Extension Profile	1900 High	15mm extra	H3ZEX2	£60.62	£72.75

Colour options for hardware







Polished Chrome add S to codes

Matt Black add B to codes

Brushed Brass add BR to codes



Haven Framed Collections

Haven Framed | Sliding Door















Colour hardware



Polished Chrome

Haven Framed | **Pivot Door**

TOTAL HEIGHT 1900 mm













Size (mm)	Aperture (mm)	Adjustment (mm) Alcove Fitting	Adjustment (mm) Side Panel	Code	RRP (ex VAT)	RRP (inc VAT)
700	425	635 - 695	637 - 697	H5P7CS	£364.35	£437.22
760	485	695 - 755	697 - 757	H5P76CS	£364.35	£437.22
800	525	735 - 795	737 - 797	H5P8CS	£381.27	£457.53
900	625	835 - 895	837 - 897	H5P9CS	£398.23	£477.88

Colour hardware



Polished Chrome

Haven Framed | Bi-Fold Door

TOTAL HEIGHT 1900 mm

£660.56





Size (mm)

700

760

800

900

1000

1200





Aperture

470

500

560

650

760

965



1140 - 1200



Adjustment Alcove Fitting (mm)	Adjustment Side Panel (mm)	Code	RRP (ex VAT)	RRP (inc VAT)
645 - 705	647 - 707	H5B7CS	£435.17	£522.20
675 - 735	677 - 737	H5B76CS	£435.17	£522.20
735 - 795	737 - 797	H5B8CS	£435.17	£522.20
825 - 885	827 - 887	H5B9CS	£456.93	£548.32
930 - 990	932 - 992	H5B10CS	£500.46	£600.56

H5B12CS

Colour hardware



Polished Chrome

Haven Framed | Side Panels, In-line Panels, Extension Profile

Colour hardware



£550.46













1142 - 1202

Polished Chrome

Description	Size (mm)	Adjustment (mm)	Code	RRP (ex VAT)	RRP (inc VAT)
Side Panel	700	630-690	H5R7CS	£274.14	£328.97
Side Panel	760	690-750	H5R76CS	£274.14	£328.97
Side Panel	800	730-790	H5R8CS	£274.14	£328.97
Side Panel	900	830-890	H5R9CS	£295.91	£355.09
Side Panel	1000	930-990	H5R10CS	£316.15	£379.38
Side Panel	1200	1130-1190	H5R12CS	£366.15	£439.38
In-line Panel	200	+285mm to door size	H5HL2CS	£274.14	£328.97
In-line Panel	300	+335mm to door size	H5HL3CS	£274.14	£328.97
In-line Panel	400	+410mm to door size	H5HL4CS	£300.00	£360.00
Extension Profiles	Up to 35mm	-	H5ZEXS	£73.97	£88.76

Wetroom Panels Collections

Liberty | Wetroom Panels with Clear Glass













Panels

Description	Size (mm)	Adjustment (mm)	Code	RRP (ex VAT)	RRP inc VAT)
Clear Glass Corner Panel	757	±7.5mm	KLCP813	£477.43	£572.92
Clear Glass Corner Panel	857	±7.5mm	KLCP913	£505.50	£606.60
Clear Glass Corner Panel	957	±7.5mm	KLCP1013	£533.61	£640.33
Clear Glass Corner Panel	1057	±7.5mm	KLCP1113	£561.67	£674.01
Clear Glass Corner Panel	1157	±7.5mm	KLCP1213	£589.76	£707.72
Clear Glass Pivoting Deflector Panel	343	N/A	KLSPM313	£294.83	£353.79

Square Brace Bars

Description	Size (mm)	Adjustment (mm)	Code Polished Chrome	RRP (ex VAT)	RRP (inc VAT)	Code Add B, BR, PN, N, W	RRP (ex VAT)	RRP (inc VAT)
Low Level Brace Kit	1030	Cut to suit	LBBK4590SQ	£147.63	£177.16	LBBK4590SQ	£162.42	£194.90
Side Panel Brace Kit - use with LBBK4590SQ	1000	Cut to suit	LBBKT90SQ	£147.63	£177.16	LBBKT90SQ	£162.42	£194.90
Ceiling Brace Kit	1030	Cut to suit	LBBKC50SQ	£142.37	£170.85	LBBKC50SQ	£162.42	£194.90

Colour options for hardware











Polished Nickel add PN to codes



Brushed Nickel add N to codes



add W to codes

Liberty | Wetroom Panels with Fluted Glass













Panels

Description	Size (mm)	Adjustment (mm)	Code	RRP (ex VAT)	RRP inc VAT)
Fluted Glass Corner Panel	757	±7.5mm	KLCP8F	£1,002.31	£1,202.77
Fluted Glass Corner Panel	857	±7.5mm	KLCP9F	£1,067.69	£1,281.23
Fluted Glass Corner Panel	957	±7.5mm	KLCP10F	£1,133.05	£1,359.66
Fluted Glass Corner Panel	1057	±7.5mm	KLCP11F	£1,198.41	£1,438.10
Fluted Glass Corner Panel	1157	±7.5mm	KLCP12F	£1,263.77	£1,516.53
Fluted Glass Pivoting Deflector Par	nel 343	N/A	KLSPM3F	£594.72	£713.66

Brace Bars

Description	Size (mm)	Adjustment (mm)	Code Polished Chrome	RRP (ex VAT)	RRP (inc VAT)	Code Add B, BR, PN, N, W	RRP (ex VAT)	RRP (inc VAT)
Low Level Brace Kit	1030	Cut to suit	LBBK4590SQ	£147.63	£177.16	LBBK4590SQ	£162.42	£194.90
Side Panel Brace Kit - use with LBBK4590SQ	1000	Cut to suit	LBBKT90SQ	£147.63	£177.16	LBBKT90SQ	£162.42	£194.90
Ceiling Brace Kit	1030	Cut to suit	LBBKC50SQ	£142.37	£170.85	LBBKC50SQ	£162.42	£194.90
Floor to Ceiling brace kit	2700	Cut to suit	RF2C8KITSQ	£159.03	£190.83	RF2C8KITSQ	£174.91	£209.89

Colour options for hardware



add S to codes

Matt Black

add B to codes



add BR to codes







Brushed Nickel

add N to codes



Polished Nickel add PN to codes

Matt White add W to codes

Collections Wetroom Panels

Liberty | Black Grid Wetroom Panels with Matt Black Finish

TOTAL HEIGHT $2000 \, \text{mm}$



All colours are available on request.









Panels

Description	Size (mm)	Adjustment (mm)	Code	RRP (ex VAT)	RRP (inc VAT)
Black Grid Corner Panel	757	±7.5mm	KLCP8GPB	£668.21	£801.86
Black Grid Corner Panel	857	±7.5mm	KLCP9GPB	£711.77	£854.13
Black Grid Corner Panel	957	±7.5mm	KLCP10GPB	£755.36	£906.43
Black Grid Corner Panel	1057	±7.5mm	KLCP11GPB	£798.94	£958.73
Black Grid Corner Panel	1157	±7.5mm	KLCP12GPB	£842.52	£1,011.02
Black Grid Pivoting Deflector Panel	343	N/A	KLSPM3GPB	£396.49	£475.78

Brace Bars

Description	Size (mm)	Adjustment (mm)	Code	RRP (ex VAT)	RRP (inc VAT)
Low Level Brace Kit	1030	Cut to suit	LBBK4590SQB	£162.42	£194.90
Side Panel Brace Kit - use with LBBK4590SQB	1000	Cut to suit	LBBKT90SQB	£162.42	£194.90
Ceiling Brace Kit	1030	Cut to suit	LBBKC50SQB	£162.42	£194.90

Colour hardware



Matt Black

Innov8 | Framed Wetroom Panels with Clear or Fluted Glass

TOTAL HEIGHT











Corner Panels

Size (mm)	Glass	Adjustment (mm)	Code	RRP* (ex VAT)	RRP* (inc VAT)
700	Clear	695-720	N2SP713	£599.50	£719.40
800	Clear	795-820	N2SP813	£627.00	£752.40
900	Clear	895-920	N2SP913	£682.00	£818.40
1000	Clear	995-1020	N2SP1013	£737.00	£884.40
1200	Clear	1195-1220	N2SP1213	£792.00	£950.40
700	Fluted	695-720	N2SP7F	£680.00	£816.00
800	Fluted	795-820	N2SP8F	£720.00	£864.00
900	Fluted	895-920	N2SP9F	£800.00	£960.00
1000	Fluted	995-1020	N2SP10F	£880.00	£1,056.00
1200	Fluted	1195-1220	N2SP12F	£980.00	£1,176.00

Square Brace Bars

Description	Size (mm)	Adjustment (mm)	Code (Shown as Chrome) Add B for Black or BBR for Br	RRP ass (ex VAT)	RRP (inc VAT)
Back to Wall Brace Kit	1030	Cut to suit	NBBK90SQ	£162.42	£194.90
Ceiling Brace Kit	1030	Cut to suit	NBBKC50SQ	£162.42	£194.90







Polished Chrome add S to codes

Matt Black add B to codes

Brushed Brass add BBR to codes

Wetroom Panels Collections

Innov8 | Pivoting Wetroom Panels

TOTAL HEIGHT 1967 mm



Lead time of 3-4 weeks. Inward & Outward Opening.









Size (mm)	Frame	Adjustment (mm)	Code	RRP (ex VAT)	RRP (inc VAT)
400	Polished Chrome	360-380mm	N2FSPM413S	£539.00	£646.80
500	Polished Chrome	460-480mm	N2FSPM513S	£572.00	£686.40
800	Polished Chrome	760-780mm	N2FSPM813S	£660.00	£792.00
900	Polished Chrome	860-880mm	N2FSPM913S	£715.00	£858.00
400	Matt Black	360-380mm	N2FSPM413B	£539.00	£646.80
500	Matt Black	460-480mm	N2FSPM513B	£572.00	£686.40
800	Matt Black	760-780mm	N2FSPM813B	£660.00	£792.00
900	Matt Black	860-880mm	N2FSPM913B	£715.00	£858.00

Colour options for hardware





 ${\sf Polished\,Chrome}$

Matt Black

Innov8 | Folding Wetroom Panels

TOTAL HEIGHT 1967 mm









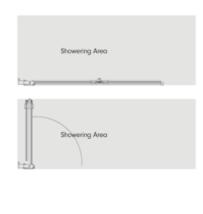


Size (mm)	Adjustment	Code	RRP (ex VAT)	RRP (inc VAT)	
800	760 - 780	N2VC813S	£899.98	£1079.97	
900	860 - 880	N2VC913S	£966.92	£1160.31	
1000	960 - 980	N2VC1013S	£1033.88	£1240.65	

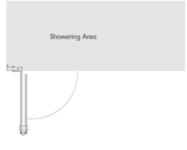
Colour hardware



Polished Chrome







Collections Wetroom Panels

Haven Select | Black Grid Wetroom Panels

TOTAL HEIGHT 2000 mm



Please note:
All colours are available on request.









Panels

Description	Size (mm)	Actual Size (mm)	Adjustment (mm)	Code	RRP (ex VAT)	RRP (inc VAT)
Black Grid Wetroom Panel	800	765	+/- 7.5mm	H8SP8GPB	£440.00	£528.00
Black Grid Wetroom Panel	900	865	+/- 7.5mm	H8SP9GPB	£462.00	£554.40
Black Grid Wetroom Panel	1000	965	+/- 7.5mm	H8SP10GPB	£484.00	£580.80
Black Grid Wetroom Panel	1100	1065	+/- 7.5mm	H8SP11GPB	£517.00	£620.40
Black Grid Wetroom Panel	1200	1165	+/- 7.5mm	H8SP12GPB	£550.00	£660.00
Pivoting Delector Panel	300	343	N/A	H8SPM3GPB	£352.00	£422.40

Square Brace Bars

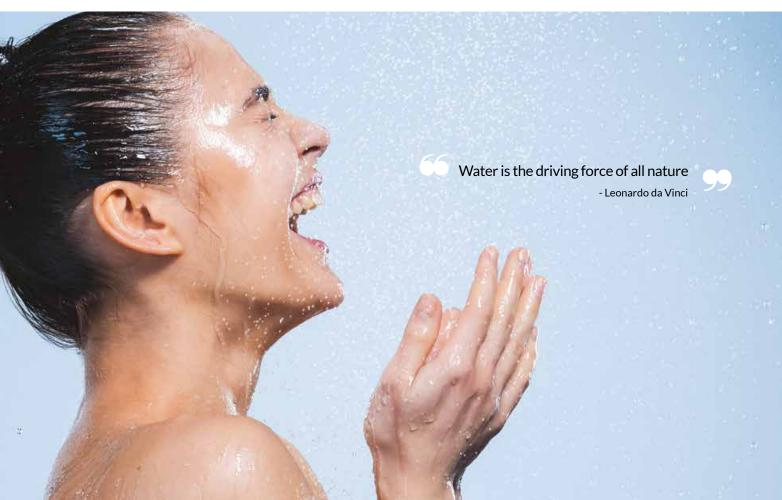
Description	Max Size (mm)	Code	RRP (ex VAT)	RRP (inc VAT)
Low Level Brace Kit*	1030	HBBK4590SQB	£162.42	£194.90
Side Panel Brace Kit - use with HBBK4590SQB	1000	HBBKT90SQB	£162.42	£194.90
Ceiling Brace Kit	1030	HBBKC50SQB	£162.42	£194.90
Floor to Ceiling Brace Kit	2700 high	HF2C8KITSQB	£174.91	£209.89

^{*}For use straight back to wall or can be cut to 45° if required for corner fixing. N.B. Adjustments are measured from the wall to the inside of the glass.

Colour hardware



Matt Black



Wetroom Panels Collections





- Corner Panel
- Low Level Brace kit



- x2 Corner Panels x2 Floor to Ceiling Brace kit**



- x2 Corner Panel
- Glass to Glass Panel*
- Low Level Brace kit



- x2 Corner Panels
- x2 Low Level Brace kits



- Corner Panel Ceiling Brace kit

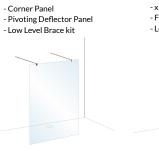


- Linear Panel*
- x2 Floor to Ceiling Brace kit**



- x2 Corner Panels
- Low Level Brace kit





- Linear Panel*
- x2 Low Level Brace kit



- Corner Panel (in Alcove) Low Level Brace kit



- x2 Corner Panels
- Fixed Deflector Panel* - Low Level Brace kit

- Corner Panel

- Floor to Ceiling Brace kit**

- Please note:
 * Only available for
 Polished Chrome and Matt Black
- ** Not available in Gun Metal and Brushed Bronze
- x2 Pivoting deflector panels
- x2 Low Level Brace kit

Collections Wetroom Panels

Haven Select | Wetroom Panels

TOTAL HEIGHT $2000 \, \text{mm}$

8mm Glass

10mm Glass

Description	Polished Chrome	Matt Black	Brushed Brass	Brushed Nickel	Gum Metal	Brushed Bronze	Actual Width (mm)	Code	RRP (ex VAT)	RRP (inc VAT)	Actual Width (mm)	Code	RRP (ex VAT)	RRP (inc VAT)
Corner Panels (include	s wall	fixing	kit al	lowin	g +/- 7	7.5mn	n of verti	cal adjustmen	t).					
400 Corner Panel	•	•	•	•	•	•	365	H8SP4C	£293.99	£352.78	350	H10SP4C	£303.78	£364.53
500 Corner Panel	•	•	•	•	•	•	465	H8SP5C	£307.33	£368.79	450	H10SP5C	£329.60	£395.52
600 Corner Panel	•	•	•	•	•	•	565	H8SP6C	£320.66	£384.79	550	H10SP6C	£365.21	£438.25
700 Corner Panel	•	•	•	•	•	•	665	H8SP7C	£334.04	£400.84	650	H10SP7C	£383.03	£459.64
760 Corner Panel	•	•	•	•	•	•	725	H8SP76C	£342.95	£411.54	710	H10SP76C	£396.39	£475.66
300 Corner Panel	•	•	•	•	•	•	765	H8SP8C	£347.40	£416.88	750	H10SP8C	£405.30	£486.35
000 Corner Panel	•	•	•	•	•	•	865	H8SP9C	£360.77	£432.92	850	H10SP9C	£423.12	£507.74
1000 Corner Panel	•	•	•	•	•	•	965	H8SP10C	£378.58	£454.29	950	H10SP10C	£445.38	£534.45
1100 Corner Panel	•	•	•	•	•	•	1065	H8SP11C	£403.52	£484.23	1050	H10SP11C	£474.79	£569.75
L200 Corner Panel	•	•	•	•	•	•	1165	H8SP12C	£428.46	£514.15	1150	H10SP12C	£504.19	£605.02
1400 Corner Panel	•	•	•	•	•	•	1365	H8SP14C	£453.40	£544.08	1350	H10SP14C	£533.58	£640.29
Deflector Panel (includes	fixed o	r pivoti	ng corn	er fixin	g kit) 1	80° Mc	vement – I	nward Opening o	nly					
200 Fixed Deflector Panel	•	•	_	_	_	_	226	H8SPL2C	£217.84	£261.41	226	H10SPL2C	£258.32	£309.99
200 Pivoting Deflector Panel	•	•	•	•	•	•	243	H8SPM2C	£280.60	£336.72	243	H10SPM2C	£333.93	£400.71
300 Pivoting Deflector Panel	•	•	•	•	•	•	343	H8SPM3C	£288.40	£346.08	343	H10SPM3C	£343.20	£411.84
400 Pivoting Deflector Panel	•	•	•	•	•	•	443	H8SPM4C	£296.18	£355.41	443	H10SPM4C	£352.46	£422.95
inear Panel (includes free	standin	g floor i	fixing k	it).										
1000 Linear Panel	•	•	_	_	_	_	955	H8LP10C	£378.58	£454.29	940	H10LP10C	£445.38	£534.45
1100 Linear Panel	•	•	_	_	_	_	1055	H8LP11C	£403.52	£484.23	1040	H10LP11C	£474.79	£569.75
1200 Linear Panel	•	•	_	_	_	_	1155	H8LP12C	£428.46	£514.15	1140	H10LP12C	£504.19	£605.02
1400 Linear Panel	•	•	_	_	_	_	1355	H8LP14C	£453.40	£544.08	1340	H10LP14C	£533.58	£640.29
Glass to Glass Panel (in	cludes f	reestar	nding fl	oor fixi	ng kit).									
600 Glass to Glass Panel	•	•	_	_	_	_	567	H8FP6C	£320.66	£384.79	556	H10FP6C	£365.21	£438.25
700 Glass to Glass Panel	•	•	_	_	_	_	667	H8FP7C	£334.04	£400.84	656	H10FP7C	£383.03	£459.64
760 Glass to Glass Panel	•	•	_	_	_	_	727	H8FP76C	£342.95	£411.54	716	H10FP76C	£396.39	£475.66
300 Glass to Glass Panel	•	•	_	_	_	_	767	H8FP8C	£347.40	£416.88	756	H10FP8C	£405.30	£486.35
900 Glass to Glass Panel	•	•	_	_	_	_	867	H8FP9C	£360.77	£432.92	856	H10FP9C	£423.12	£507.74
1000 Glass to Glass Panel	•	•	_	_	_	_	967	H8FP10C	£378.58	£454.29	956	H10FP10C	£445.38	£534.45
1100 Glass to Glass Panel	•	•	_	_	_	_	1067	H8FP11C	£403.52	£484.23	1056	H10FP11C	£474.79	£569.75
1200 Glass to Glass Panel	•	•	_	_		_	1167	H8FP12C	£428.46	£514.15	1156	H10FP12C	£504.19	£605.02

Colour options for hardware
























Haven Select | Vinyl Floor Contour Profile Kit





Colour for hardware

Polished Chrome

Description	Code	RRP (ex VAT)	RRP (inc VAT)
Vinyl Floor Contour Profile Kit	BP001S	£73.92	£88.70

Haven Select | Extension Profile











Glass Thickness	Colour	Adjustment	Code	RRP (ex VAT)	RRP (inc VAT)
8mm	Polished Chrome	0-35mm	H8ZEXS	£51.73	£62.08
8mm	Matt Black	0-35mm	H8ZEXB	£51.73	£62.08
10mm	Polished Chrome	0-35mm	H10ZEXS	£56.04	£67.25
10mm	Matt Black	0-35mm	H10ZEXB	£56.04	£67.25

Wetroom Panels Collections



Collections Wetroom Panels

Haven Select | Wetroom Panels with Fluted Glass













Description	Glass Thickness	Actual Width (mm)	Code	RRP (ex VAT)	RRP (inc VAT)
Corner Panels (includes w	all fixing kit allowing	+/- 7.5mm of ve	rtical adjustmer	nt).	
800 Corner Panel	8mm	765	H8SP8FC	£367.58	£441.10
900 Corner Panel	8mm	865	H8SP9FC	£418.58	£502.30
1000 Corner Panel	8mm	965	H8SP10FC	£466.58	£559.90
1100 Corner Panel	8mm	1065	H8SP11FC	£514.58	£617.50
1200 Corner Panel	8mm	1165	H8SP12FC	£692.58	£831.10
Deflector Panel (180° Move	ment – Inward Opening on	ly)			
300 Pivoting Deflector Panel	8mm	343	H8SPM3FC	£322.58	£387.10

Colour options for hardware















Polished Chrome add S to codes

Matt Black add B to codes

Brushed Brass add BR to codes

Brushed Nickel add N to codes

add GM to codes

Brushed Bronze add BZ to codes





- x2 Corner Panels
- x2 Floor to Ceiling Brace kit**



- x2 Corner Panels
- x2 Low Level Brace kits



- Corner Panel
- Ceiling Brace kit



- x2 Corner Panels
- Low Level Brace kit
- Side Panel Brace kit



- Corner Panel
- Pivoting Deflector Panel
- Low Level Brace kit



- Corner Panel (in Alcove)
- Low Level Brace kit



- x2 Corner Panels
- Pivoting Deflector Panel
- Low Level Brace kit




- Corner Panel
- Floor to Ceiling Brace kit**

** Not available in Gun Metal and Brushed Bronze

Haven Select | Vinyl Floor Contour Profile Kit





Colour for hardware



Polished Chrome

Description	Code	RRP (ex VAT)	RRP (inc VAT)
Vinyl Floor Contour Profile Kit	BP001S	£73.92	£88.70

Haven Select | Extension Profile











Glass Thickness	Colour	Adjustment	Code	RRP (ex VAT)	RRP (inc VAT)
8mm	Polished Chrome	0-35mm	H8ZEXS	£51.73	£51.73
8mm	Matt Black	0-35mm	H8ZEXB	£51.73	£51.73
10mm	Polished Chrome	0-35mm	H10ZEXS	£56.04	£56.04
10mm	Matt Black	0-35mm	H10ZEXB	£56.04	£56.04

Wetroom Panels Collections

Haven Select | Round Brace Bars



Description	Max Size (mm)	Adjustment (mm)	Code Polished Chrome	RRP (ex VAT)	RRP (inc VAT)
Low Level Brace Kit*	1030	Cut to suit	HBBK4590	£147.63	£177.16
Side Panel Brace Kit (use with HBBK4590)	1000	Cut to suit	НВВКТ90	£147.63	£177.16
Ceiling Brace Kit	1030	Cut to suit	HBBKC50	£142.37	£170.85
Floor to Ceiling Brace Kit†	2700 high	Cut to suit	HF2C8KIT	£159.03	£190.83
Low Level Brace Kit (90° only)	1030	Cut to suit	HBBK90**	£114.57	£137.48
Mini Ceiling Brace Kit	118	Cut to suit	HBBKMC01**	£75.00	£90.00

 $^{^*}$ For use straight back to wall or can be cut to 45° if required for corner fixing as illustrated in 1 and 1(b). N.B. Adjustments are measured from the wall to the inside of the glass.

† Only available for 8mm glass.

Colour options for hardware





Polished Chrome

Matt Black













Low Level Brace Kit (90° only) HBBK90

Haven Select | Square Brace Bars



Description	Max Size (mm)	Code Polished Chrome	RRP (ex VAT)	RRP (inc VAT)	Code Add B, BR N, GM, BZ	RRP (ex VAT)	RRP (inc VAT)
Low Level Brace Kit*	1030	HBBK4590SQ	£147.63	£177.16	HBBK4590SQ	£162.42	£194.90
Side Panel Brace Kit (use with HBBK4590SQ)	1000	HBBKT90SQ	£147.63	£177.16	HBBKT90SQ	£162.42	£177.16
Ceiling Brace Kit	1030	HBBKC50SQ	£142.37	£170.85	HBBKC50SQ	£162.42	£170.85
Floor to Ceiling Brace Kit†	2700 high	HF2C8KITSQ	£159.03	£190.83	HF2C8KITSQ**	£174.91	£209.89

 $^{^*}$ For use straight back to wall or can be cut to 45° if required for corner fixing as illustrated in 1 and 1(b). N.B. Adjustments are measured from the wall to the inside of the glass.



Polished Chrome



Matt Black Brushed Brass
dd B to codes add BR to codes



Brushed Nickel



Gun Metal add GM to codes



Brushed Bronze add BZ to codes



Low Level Brace Kit (45°)
HBBK4590SQ







Please note: The Round and Square Floor to Ceiling Brace kit are only available to suit 8mm Panels.

 $^{^{**}} Please \, note: \, \textbf{Matt Black is available for Low Level Brace Kit (90° only)} \, and \, \textbf{Mini Ceiling Brace kit, add B} \, at the end code.$

^{**} Not available in Gun Metal and Brushed Bronze.

[†] Only available for 8mm glass.

Anti-Slip Trays









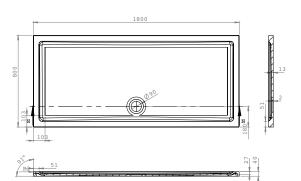
Square Trays

TRUELIFE

Width (mm)	Depth (mm)	Height (mm)	Code	RRP (ex VAT)	RRP (inc VAT)
700	700	40	RSTG70	£202.13	£242.56
760	760	40	RSTG76	£202.13	£242.56
800	800	40	RSTG80	£227.83	£273.40
900	900	40	RSTG90	£253.53	£304.24

Rectangular Trays

Width (mm)	Depth (mm)	Height (mm)	Code	RRP (ex VAT)	RRP (inc VAT)
800	700	40	RSTG87	£256.10	£307.32
900	700	40	RSTG97	£256.10	£307.32
900	760	40	RSTG976	£256.10	£307.32
900	800	40	RSTG98	£256.10	£307.32
1000	700	40	RSTG107	£279.22	£335.06
1000	800	40	RSTG108	£304.92	£365.90
1000	900	40	RSTG109	£304.92	£365.90
1100	800	40	RSTG118	£304.92	£365.90
1200	700	40	RSTG127	£307.21	£368.65
1200	760	40	RSTG1276	£307.21	£368.65
1200	800	40	RSTG128	£309.21	£371.05
1200	900	40	RSTG129	£313.92	£376.70
1300	800	40	RSTG138	£432.96	£519.55
1400	700	40	RSTG147	£432.96	£519.55
1400	800	40	RSTG148	£442.06	£530.47
1400	900	40	RSTG149	£464.26	£557.11
1500	800	40	RSTG158	£519.33	£623.20
1500	900	40	RSTG159	£519.33	£623.20
1600	700	40	RSTG167	£519.33	£623.20
1600	800	40	RSTG168	£552.37	£662.84
1600	900	40	RSTG169	£563.10	£675.72
1700	700	40	RSTG177	£588.77	£706.52
1700	760	40	RSTG1776	£588.77	£706.52
1700	800	40	RSTG178	£614.77	£737.72
1700	900	40	RSTG179	£627.10	£752.52
1800	800	40	RSTG188	£680.85	£817.02





Riser Kit Height: 100mm

Colour Finish



Chrome Waste included with tray



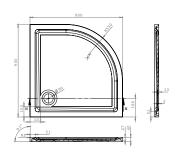




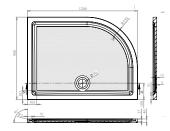
Shower Trays Collections

Anti-Slip Quadrant Trays









Chrome Waste included with tray

TRUELIFE LIFETIME GUARANTEE





Quadrant

Width (mm)	Depth (mm)	Height (mm)	Code	RRP (ex VAT)	RRP (inc VAT)
800	800	40	RSQG80	£266.38	£319.66
900	900	40	RSQG90	£274.08	£328.90

Offset Quadrant

Width (mm)	Depth (mm)	Height (mm)	Handing	Code	RRP (ex VAT)	RRP (inc VAT)
1000	800	40	Left Hand	RSQG108L	£372.49	£446.99
1000	800	40	Right Hand	RSQG108R	£372.49	£446.99
1200	800	40	Left Hand	RSQG128L	£442.24	£530.69
1200	800	40	Right Hand	RSQG128R	£442.24	£530.69
1200	900	40	Left Hand	RSQG129L	£442.24	£530.69
1200	900	40	Right Hand	RSQG129R	£442.24	£530.69

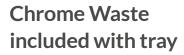
Colour Finish



White

Neo Angle Trays









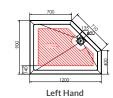


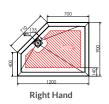
Width (mm)	Depth (mm)	Height (mm)	Handing	Code	RRP (ex VAT)	RRP (inc VAT)
900	900	40	_	RNG90	£442.40	£530.88
1200	900	40	Left Hand	RNG129L	£464.22	£557.06
1200	900	40	Right Hand	RNG129R	£464.22	£557.06

Colour Finish









Innov8 Walk-in Shower Tray



Chrome Waste included with tray



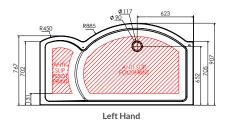




Width (mm)	Depth (mm)	Height	Handing	Code	RRP (ex VAT)	RRP (inc VAT)
1700	700	50	Left Hand	RCG177L	£554.18	£665.02
1700	700	50	Right Hand	RCG177R	£554.18	£665.02

Colour Finish





Riser Kits



TRUELIFE

LIFETIME GUARANTEE

Square & Rectangular

Description	Height	Code	RRP (ex VAT)	RRP (inc VAT)
Riser Kit for RSTG70 - RSGT118	100mm	RSTGRK01	£96.97	£116.36
Riser Kit for RSTG127 - RSTG179	100mm	RSTGRK02	£96.97	£116.36
Riser Kit for RSTG188	100mm	RSTGRK03	£96.97	£116.36

Quadrant

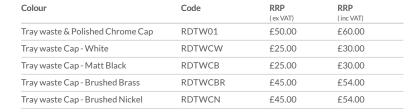
Description	Height	Code	RRP (ex VAT)	RRP (inc VAT)
Riser Kit for Quadrant	100mm	RSQGRK02	£96.97	£116.36

Tray waste & Cover Cap Spares



The waste flow rate is 39 LPM (Litres per minute)





Colour options for Waste Cover Cap









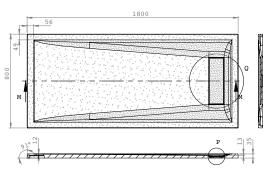


Polished Chrome White Matt Black

Brushed Brass Brushed Nickel

Infinity Slate Trays





Please note: In case of a frameless or a walk-in type of shower enclosure it is normal to see water escaping the tray or splashing outside of the enclosure. You may consider using a fully framed enclosure or a threshold seal on the edges of the shower tray.







Width (mm)	Depth (mm)	Height (mm)	Code	RRP (ex VAT)	RRP (inc VAT)
800	800	35	IGS80	£510.39	£612.47
1000	800	35	IGS108	£520.71	£624.86
1200	800	35	IGS128	£585.48	£702.57
1200	900	35	IGS129	£621.46	£745.75
1400	800	35	IGS148	£653.84	£784.61
1400	900	35	IGS149	£675.52	£810.62
1500	800	35	IGS158	£675.52	£810.62
1600	800	35	IGS168	£682.69	£819.22
1600	900	35	IGS169	£779.93	£935.92
1700	800	35	IGS178	£779.93	£935.92
1800	800	35	IGS188	£787.03	£944.44
Roman Tray \	Waste - No Ca	р	RDTW02	£50.00	£60.00

Colour Finishes



add W to codes



add B to codes



add G to codes

Waste included with tray

Liberty | Hinged Bath Screen













Glass (mm)	Width (mm)	Adjustment	Code	RRP (ex VAT)	RRP (inc VAT)
8	805	N/A	KLB13	£714.18	£857.02
10	805	N/A	TLB13	£793.54	£952.25

Power shower approved

Colour options for hardware











Matt Black Brushed Brass Polished Nickel add B to codes add BR to codes add PN to codes add N to codes

Liberty | Hinged In-Line Bath Screen

TOTAL HEIGHT 1500 mm











at.	Code	DDD	

Glass (mm)	Width (mm)	Adjustment (mm)	Code	RRP (ex VAT)	RRP (inc VAT)
8	1011	998 - 1012	KLBV13	£793.54	£952.25
10	1011	998 - 1012	TLBV13	£881.70	£1,058.04

Power shower approved

Colour options for hardware











Polished Chrome

Matt Black

Brushed Brass

Polished Nickel

Brushed Nickel

Liberty | Black Grid Fixed Bath Screen





10







Glass (mm)	Width (mm)	Adjustment (mm)	Code	RRP (ex VAT)	RRP (inc VAT)	
10	800	N/A	KLBSGPB	£672.19	£806.63	

Power shower approved

Colour hardware



Please note:

All colours are available on request.

Innov8 | Hinged Bath Screen

TOTAL HEIGHT 1500 mm









Size	Adjustment	Code*	RRP	RRP
(mm)	(mm)		(ex VAT)	(inc VAT)
1500 x 910	890 - 910	N2BV213	£751.45	£901.74

 ${}^*Please \ note: \ Handing \ side \ must \ be \ specified \ for \ the \ correct \ codes \ to \ be \ ordered. \ Then \ add \ L \ for \ left \ hand,$ add R for right hand at the end of code.

Power shower approved

Colour options for hardware







Polished Chrome add S to codes

add B to codes

Brushed Brass add BBR to codes

Innov8 | Framed Fixed Bath Screen

Image shown as Left hand

TOTAL HEIGHT 1500 mm



GLASS	
8	







Glass	Size (mm)		Adjustment (mm)	Code	RRP (ex VAT)	RRP (inc VAT)
Clear	1500 x	800	785 - 810	NBF158	£572.00	£686.40
Fluted	1500 x	800	785 - 810	NBF158F	£620.00	£744.00
Description		Size (mm)	Adjustment	Code Add B or BBR	RRP (ex VAT)	RRP (inc VAT)
Back to Wall	Brace Kit	1030	Cut to suit	NBBK90SQ	£162.42	£194.90
Ceiling Brace	Kit	1030	Cut to suit	NBBKC50SQ	£162.42	£194.90

Power shower approved

Colour options for hardware







Polished Chrome

Matt Black

Brushed Brass add BBR to codes

Innov8 | Inward Folding Bath Screen





8





Size	Adjustment	Code*	RRP	RRP
(mm)	(mm)		(ex VAT)	(inc VAT)
1500 x 900	880 - 900	N2BV13	£751.45	£901.74

*Please note: Handing side must be specified for the correct codes to be ordered. Then add L for left hand, add **R** for right hand at the end of code.

• Power shower approved





Polished Chrome add S to codes

Matt Black add B to codes

Embrace | Standard Pivoting Bath Screen













Size (mm)	Colour	Adjustment	Code	RRP (ex VAT)	RRP (inc VAT)
1500 x 820	Polished Chrome	810 - 835	EB13S	£389.91	£467.89
1500 x 820	Matt Black	810 - 835	EB13B	£389.91	£467.89

• Power shower approved

Colour options for hardware





Polished Chrome

Matt Blac

Embrace | Black Grid Pivoting Bath Screen

TOTAL HEIGHT











Size (mm)	Adjustment	Code	RRP (ex VAT)	RRP (inc VAT)	
1500 x 820	810 - 835	EBGPB	£440.00	£528.00	

• Power shower approved

Colour hardware



Please note:

All colours are available on request.

Haven8 | Fixed Bath Screen

GLASS HEIGHT 467 mm



GLASS THICKNESS







Size (mm)	Colour	Adjustment	Code	RRP (ex VAT)	RRP (inc VAT)
1467 x 800	Polished Chrome	783 - 808	H4D11CS	£359.07	£430.88
1467 x 800	Matt Black	783 - 808	V8BS13B	£359.07	£430.89

Power shower approved





Polished Chrome

Matt Blac

Collections Bath Screens

Haven8 | Hinged Bath Screen

GLASS HEIGHT 1500 mm









Size	Adjustment	Code*	RRP	RRP
(mm)	(mm)		(ex VAT)	(inc VAT)
1500 x 835	810 - 835	H4D12CS	£531.71	£638.05

*Please note: Handing side must be specified for the correct codes to be ordered. Then add L for left hand, add R for right hand at the end of code.

• Power shower approved

Colour hardware



Polished Chrome

Haven8 | Pivoting Bath Screen

Image shown as Left hand

GLASS HEIGHT 1500 mm











Size (mm)	Colour	Adjustment	Code	RRP (ex VAT)	RRP (inc VAT)
1500 x 835	Polished Chrome	810 - 835	H4D3CS	£455.75	£546.90
1500 x 835	Matt Black	810 - 835	H4D3CB	£455.75	£546.90
1500 x 835	Brushed Brass	810 - 835	H4D3CBR	£455.75	£546.90

Power shower approved

Colour options for hardware







Polished Chrome

Brushed Brass

Haven8 | Inward Folding Bath Screen

GLASS HEIGHT 1500 mm











Size (mm)	Colour	Adjustment	Code	RRP (ex VAT)	RRP (inc VAT)	
1500 x 910	Polished Chrome	885 - 910	H4D6CS	£490.26	£588.31	
1500 x 910	Matt Black	885 - 910	V8BV13B	£490.26	£588.31	

Power shower approved





Haven6 | Inward Folding Bath Screen













Description	Size (mm)	Adjustment (mm)	Code	RRP (ex VAT)	RRP (inc VAT)
Inward Folding	1500 x 910	885 - 910	H2D6CS	£414.93	£497.92
Inward Folding	1500 x 910	885 - 910	H2D6CB	£414.93	£497.92
Over-Width Inward Folding	1500 x 975	950 - 975	H2D8CS	£414.93	£497.92
Over-Width Inward Folding	1500 x 975	950 - 975	H2D8CB	£414.93	£497.92

• Power shower approved

Colour options for hardware





Polished Chrome

Matt Black

Haven6 | Curved Inward Folding Bath Screen









Size	Adjustment	Code*	RRP	RRP
(mm)	(mm)		(ex VAT)	(inc VAT)
1500 x 910	885 - 910	H2D9CS	£353.64	£424.37

*Please note: Handing side must be specified for the correct codes to be ordered. Then add L for left hand, ${\rm add}\, R\, {\rm for}\, {\rm right}\, {\rm hand}\, {\rm at}\, {\rm the}\, {\rm end}\, {\rm of}\, {\rm code}.$

Power shower approved

Colour hardware



Polished Chrome

Haven6 | Power Shower Pivoting Bath Screen













Size (mm)	Colour	Adjustment	Code	RRP (ex VAT)	RRP (inc VAT)
1500 x 815	Polished Chrome	810 - 825	H2D10CS	£389.91	£467.89
1500 x 815	Matt Black	810 - 825	H2D10CB	£389.91	£467.89
1500 x 815	Brushed Brass	810 - 825	H2D10CBR	£389.91	£467.89

Power shower approved

Colour options for hardware







Brushed Brass

46 | ROMAN Price Guide

Haven6 | Angled Pivoting Bath Screen with Towel Handle

GLASS HEIGHT 1500 mm











Size	Adjustment	Code	RRP	RRP
(mm)	(mm)		(ex VAT)	(inc VAT)
1500 x 850	850 - 875	H2D1CS	£248.06	£297.67

- Suitable for all standard bath mixer and electric showers
- Not recommended for use with pumped or pressurised systems

Colour hardware



Polished Chrome

Haven6 | Curved Pivoting Bath Screen

GLASS HEIGHT











Description	Size (mm)	Adjustment (mm)	Code	RRP (ex VAT)	RRP (inc VAT)
Curved Bath Screen	1360 x 820	810 - 825	H2D2CS	£208.70	£250.44
Supplementary Sealing Kit	-	_	BSP001	£43.38	£52.06

Suitable for all standard bath mixer and electric showers

Colour hardware



Polished Chrome

Haven6 | Standard Pivoting Bath Screen

GLASS HEIGHT 1360 mm











Description	Size (mm)	Adjustment	Code	RRP (ex VAT)	RRP (inc VAT)
Standard Bath Screen	1360 x 820	810 - 825	H2D3CS	£208.70	£250.44
Supplementary Sealing Ki	t -	-	BSP001	£43.38	£52.06

• Suitable for all standard bath mixer and electric showers

Colour hardware



Haven6 | Fixed Bath Screen











L.	JIDLI
1	1
-	1
_	_

Size (mm)	Adjustment (mm)	Code	RRP (ex VAT)	RRP (inc VAT)	
1467 x 800	787 - 812	H2D11CS	£303.82	£364.58	
1467 x 800	787 - 812	H2D11CB	£303.82	£364.58	

• Power shower approved

Colour options for hardware





Polished Chrome

Lumin8 | Mini Fixed Bath Screen













Description	Adjustment (mm)	Code	RRP (ex VAT)	RRP (inc VAT)
Mini-Fixed Panel	243 - 257	V8CC113S	£222.71	£267.25
Mini-Fixed Panel with Curtain Rail	243 - 257	V8CC213S	£296.92	£356.31

Colour hardware



Polished Chrome

Make cleaning your bathroom easy with our

Shower, Tile & Bath

Restoration and Maintenance Kit





- Eliminates hard water and soap scum build-up
 - Clean and protect your shower in minutes
- Restore discoloured glass and maintain the sparkle of your bathroom

3 Step System includes:

Ultra Scrub

Surface Stain Cleanser
Designed to effectively and easily clean your bathroom surfaces, including Glass, Porcelain, Ceramics and other hard surfaces. Developed to remove the build-up of minerals, rust, soaps, oils and limescale but without damaging the surface.

Ultra Shield

Glass and Surface Stain Cleanser
Formulated to clean and protect. Ultra Shield can be used on your bathroom surfaces to create a water, soil and stain repellent barrier coating which prevents water, soil and grime from sticking for easier cleaning. This barrier is renewed with each use.

Ultra Care

Glass and Surface Protector

For a long lasting sparkle on bathroom and shower surfaces. Ultra Care is the ultimate surface protector that repels the build-up. Also available in large bottle for ongoing aftercare.











Rectangle Basin

Description	Handing	Wdith (mm)	Height	Depth (mm)	Code	RRP (ex VAT)	RRP (inc VAT)
600 Rectangular Basin	-	600	160	510	RFA0054	£750.00	£900.00
800 Rectangular Basin	Left Hand	800	160	510	RFA0059	£825.00	£990.00
800 Rectangular Basin	Right Hand	800	160	510	RFA0063	£825.00	£990.00

Please Note: Taps and waste not included. Overflow moulding included.

Oval Basin

Description	Handing	Wdith (mm)	Height	Depth (mm)	Code	RRP (ex VAT)	RRP (inc VAT)
600 Oval Basin	-	600	160	510	RFA0052	£750.00	£900.00
800 Oval Basin	Left Hand	800	160	510	RFA0057	£825.00	£990.00
800 Oval Basin	Right Hand	800	160	510	RFA0061	£825.00	£990.00

Please Note: Taps and waste not included. Overflow moulding included.

Rectangle Basin with Frame

Description	Handing	Wdith (mm)	Height (mm)	Depth (mm)	Code	RRP (ex VAT)	RRP (inc VAT)
600 Rectangular Basin-Metal	-	600	530	510	RFA0055	£1,185.00	£1,422.00
800 Rectangular Basin-Metal	Left Hand	800	530	510	RFA0060	£1,300.00	£1,560.00
800 Rectangular Basin-Metal	Right Hand	800	530	510	RFA0064	£1,300.00	£1,560.00

Please Note: Taps and waste not included. Overflow moulding included.

Oval Basin with Frame

Description	Handing	Wdith (mm)	Height (mm)	Depth (mm)	Code	RRP (ex VAT)	RRP (inc VAT)
600 Oval Basin-Metal	-	600	530	510	RFA0053	£1,185.00	£1,422.00
800 Oval Basin-Metal	Left Hand	800	530	510	RFA0058	£1,300.00	£1,560.00
800 Oval Basin-Metal	Right Hand	800	530	510	RFA0062	£1,300.00	£1,560.00

Please Note: Taps and waste not included. Overflow moulding included.

Double Hanging Basket with Hooks





Colour options



Polished Chrome



Matt Black



Brushed Brass



Depth (mm)	Width (mm)	Height (mm)	Colour	Code	RRP (ex VAT)	RRP (inc VAT)
125	220	765	Polished Chrome	RSB01	£241.43	£289.71
125	220	765	Matt Black	RSB01B	£255.93	£307.11
125	220	765	Brushed Brass	RSB01BR	£276.40	£331.68

Large Curved Corner Basket



Height

73

73

Width

296

296

296

Depth

224

224

224



Code

RSB02

RSB02B





Matt Black

RRP

RSB02BR £142.40

(exVAT)

£124.36

£131.85



Brushed Brass

RRP

(inc VAT)

£149.23

£158.22

£170.88

Stepped Soap Basket



Colour option



Polished Chrome

Depth	Width	Height	Code	RRP	RRP
(mm)	(mm)	(mm)		(ex VAT)	(inc VAT)
131	260	57 & 29	RSB03	£111.56	£133.87

Large 'L' Shaped Corner Shower Basket

Polished Chrome

Matt Black

Brushed Brass



Colour option



Polished Chrome

Depth	Width	Height	Code	RRP	RRP
(mm)	(mm)	(mm)		(ex VAT)	(inc VAT)
115/125	255/270	99	RSB04	£162.79	£195.35

Large Rectangular Shower Basket



Colour option



Polished Chrome

Depth	Width	Height	Code	RRP	RRP
(mm)	(mm)	(mm)		(ex VAT)	(inc VAT)
120	260	95	RSB06	£124.36	£149.23

Double Corner Shower Basket with Hooks



Colour options







Polished Chrome

Matt Black

Brushed Brass

Double Rectangular 'single wall' Shower Basket with Hooks



Colour options



Polished Chrome



Matt Black



Depth (mm)	Width (mm)	Height (mm)	Colour	Code	RRP (ex VAT)	RRP (inc VAT)
224	293	399	Polished Chrome	RSB05	£210.34	£252.41
224	293	399	Matt Black	RSB05B	£222.96	£267.55
224	293	399	Brushed Brass	RSB05BR	£240.80	£288.96

Depth Width Height Colour Code RRP RRP (ex VAT) (inc VAT) (mm) 106 215 391 Polished Chrome RSB07 £170.10 £204.12 106 215 391 Matt Black RSB07B £180.30 £216.36 106 215 391 **Brushed Brass** RSB07BR £194.72 £233.66

Roman Shower Blade (includes spare blade part)



Colour options







Polished Chrome Matt Black

Brushed Brass

Black Grid Mirrors



Colour option



Matt Black

Colour	Code	RRP (ex VAT)	RRP (inc VAT)	Colour	Size (mm)	Code	RRP (ex VAT)
Polished Chrome	RSB0100	£48.47	£58.16	Square Black Grid Mirror	950 x 950	MIR01	£185.96
Matt Black	RSB0100B	£51.38	£61.66	Rectangle Black Grid Mirror	800 x 600	MIR03	£156.77
Brushed Brass	RSB0100BR	£55.49	£66.59	Rectangle Black Grid Mirror	700 x 500	MIR04	£143.65
				Arched Black Grid Mirror	1100 x 750	MIR02	£216.92

ULTRA CARE



Size (ml)	Code	Cost (inc VAT)
946	RUC03	£18.40

Buy online at www.roman-showers.com

Restoration & Maintenance Kit



Ultra Scrub 100ml Surface Stain Cleanser

Ultra Shield 100ml Glass and Surface Stain Cleanser

Ultra Care 120ml Glass and Surface Protector

Size (ml)	Code	Cost (inc VAT)
3 Bottles	RUC14	£35.00

Buy online at www. roman-showers.com

RRP (inc VAT)

£223.15

£188.13

£172.38 £260.30

SUSTAINABILITY & TESTING

 $All Roman \ products \ meet \ and \ exceed \ approved \ testing \ standards. \ A \ key facet \ of \ sustainability \ is \ an \ adherence \ to \ these \ standards.$ The use of substandard materials means they will fail and need to be replaced.











ALUMINIUM & BRASS 100% of Roman aluminium is recycled material.



CARBON NEUTRAL Roman achieved carbon neutral certification from the Carbon Trust in 2021.



CIRCULAR ECONOMY Roman's sustainable supply chain focuses on recycling before and after the life of the product.



GLASS 80% of Roman glass is recycled material.



ISO Introducing the concept of measurement into every process for sustainable manufacturing



MADE IN BRITAIN All Roman products are proudly Made in Britain.



PACKAGING All packaging is manufactured from recycled corrugated cardboard.



TRAYS Re-used back to its original value at the end of life.



Roman is a committed member of the United Nations Global Compact and their sustainable development goals.





ENDURANCE TEST

The shower door is open and closed on a 20,000 cycle to ensure endurance.



STRUCTURAL STABILITY TEST

A ball up to the weight of 50kg is launched into the enclosure to ensure rigidity if there is a fall.



WATER RETENTION TEST

High pressure shower is directed at the door to ensure there's no leakage.



PRODUCT TRACEABILITY

Roman take digital photographs of each product in production and each box has a unique code for 10 years.

Bespoke Service

Roman's Bespoke Service allows you to build a made to measure Shower Enclosure, Wetroom Panel or Bath Screen, to perfectly suit your available space.

Send us your showering area and ideas and we can help you create a unique environment for yourself.



- Made to measure items which fit almost anywhere
- All products made in accordance with your own measurements
- We endeavour to provide fast and efficient answers to all your questions
- Cost effective solutions
- Many designs to suit all tastes
- Measure and fit service available

Bespoke Services available:

- Reduced height
- Reduced width
- Clear, frosted or printed glass
- Angled/Shaped glass

To order a Bespoke Service all you have to do is simply choose which product you would like, then follow these six easy steps:

- Take your drawings to your nearest retailer who will fax them to Roman. For your nearest retailer contact Roman Customer Relations on 01325 328033 or visit www.roman-showers.com
- 2. Roman will then send a quotation to your retailer for them to discuss with you
- 3. If you are happy with this quotation Roman will produce a drawing to illustrate what your final product will look like. Note: Roman will make all drawings in accordance to your measurements and unless otherwise requested, an adjustment allowance will be included. Please specify your adjustment allowance prior to ordering.
- 4. Roman will then fax the drawing to your retailer who will pass this on to you. This drawing will be in the form of a fax back agreement for you to sign*.
- 5. Once Roman receives the agreement work will begin on your product.
- 6. You will receive your product within 5-6 weeks.

 * Once this agreement is signed you will be liable for any changes should you cancel your order.

Guarantee

Roman shower enclosures have been tested and fully conform to the scope and relevant characteristics of BS EN14428:2015 (Shower Enclosures - Functional requirements and test methods), to meet the requirements of the mandate given under the EU Construction Product Directive (89/106/EEC).

As a result of full compliance to the directive and harmonized standard; Roman shower enclosures carry the 'CE' mark and are accompanied by a declaration of performance. (Available to view on www.roman-showers.com)

The CE marking indicates Roman shower enclosures conform to all essential requirements of European health and safety and environmental protection legislation. The conformity is mandatory, and allows Roman products to be legally placed on the market anywhere in the European Economic Area.

Any newly manufactured products from the 1st January 2021 will have the new UKCA mark applied as per government guidelines.

The UKCA (UK Conformity Assessed) marking is a new UK product marking that will be used for goods being placed on the market in Great Britain (England, Wales and Scotland). It covers most goods which previously required the CE marking.

Please note: this will only apply to any new products manufactured from 1st January 2021, any products held in stock will still be able to display the CE mark.

Additionally all Roman trays fully conform to EN14527:2016.









Important Product Details

- Enclosures and screens carry a Lifetime manufacturer's guarantee if products ar installed according to the installation instructions - see guarantee criteria to the right
- Simple and clear installation instructions are included with all Roman Products
- Roman products are available for Virtual Worlds design service. For mor information contact Roman Customer Relations on 01325 328033
- Any guarantee variations are indicated separately.
- All guarantee forms supplied with installation instructions must be completed and returned to Roman within 60 days to validate the lifetime guarantee otherwise only a statutory 12 month guarantee will apply.
- All Roman Bath Screens and Enclosures are manufactured using toughened safety glass which complies to BSEN12150.
- All Roman Bath Screens and Enclosures are tested in accordance with BSEN14428
 Shower enclosures, functional requirements and test methods.
- Roman's toughened glass is completely safe for use in our shower enclosures and bath screens; providing our products are installed according to our guidelines.
- It is important to note, that the glass must not be mounted or 'pinched' in such a
 way that would cause a stress point to develop in the glass. In addition, it must not
 be subjected to any sharp impact or severe temperature fluctuation which may also
 cause a stress point to develop in the glass.
- Roman's toughened glass is physically and thermally significantly stronger than standard glass. However a significant impact (or stress as outlined above) can cause toughened glass to break. In the event of breakage, toughened glass will break safely into small fragments in line with all relevant standards.
- All heights quoted for enclosures and bath screens are from the top of the shower tray or bath.
- All fixings are hidden on Roman products.
- The term "Silver" and "Nickel" describes the colour of the aluminium finish. No silver metal is included in any Roman products.
- All fixings and pivot pins are manufactured from stainless steel this adds grea strength and durability to Roman products.
- All seals and gaskets on Roman products are manufactured from colourless PVC
- Roman over-bath products are not designed for baths with shaped or stepped fronts or integral soap dishes.
- The design rights of these products are owned by Roman Limited. All rights reserved.
- Roman recommends only the use of Roman Trays with Roman Shower Enclosures
- For compatibility of Roman enclosures with steam generators please contac Roman Customer Relations for advice on 01325 328033.
- Where indicated that products are suitable for use with steam generators, this
 refers to the performance of the product components. We do not however sugges
 that the product will have complete steam integrity.
- Due to the nature of wetroom panel products, water integrity cannot be guaranteed. Please consult your installer.
- We make every effort to ensure that your product reaches you in perfect condition.
 However, please be advised that all toughened glass panels are not covered by our
 guarantee if installed incorrectly or are subject to misuse. Roman's toughened glass
 is physically and thermally stronger than standard glass. However any significant
 impact may cause the glass to shatter in as safe a manner as possible and in
 accordance with the British and European standard (BS EN14428)

Guarantee

Roman Ltd. guarantees all Shower Enclosures, Bath Screens and Roman Solid Surface Trays against faulty materials or manufacture for LIFE, provided they have been installed, used and maintained in accordance with our instructions.

All Roman product guarantees must be completed and returned within 60 days of purchase to validate the relevant guarantee. Failure to meet this deadline will result in a statutory 1 year guarantee on all products.

Should a claim arise, Roman Ltd. Customer Relations will investigate the issue. As part of this investigation we request that the following conditions be satisfied:

- Proof of purchase at the time of the claim.
- 2. The guarantee applies to the original purchaser only and is non transferable
- The product has been fitted/installed in accordance with Roman Ltd. fixing instructions, local bylaws and general good plumbing practice
- The product has been maintained and cared for in accordance with ou instructions (including regular and appropriate cleaning).

If in our opinion the product has been modified, misused, neglected, wilfully or accidentally damaged, we can accept no responsibility for failure.

Roman Ltd. or its representatives must be given the opportunity to inspect the product in the installed condition. Callouts may be chargeable depending upor circumstances.

Should any products included in the Lifetime guarantee be used for Commercia use i.e. leisure clubs, schools, hospitals, student accommodation, hotels or residential homes, only a 5 year guarantee will be applicable.

If in our opinion the product fails due to faulty materials or manufacture and that the conditions above have been met, Roman Ltd. will arrange for a specialist Roman Technical Sales Representative to repair or replace that item at our option. Roman Ltd. believes in continuous improvement. If in our opinion the product has failed under the terms of the Guarantee and a replacement is offered but identical goods are no longer available, Roman Ltd. will endeavour to replace it with our nearest equivalent product. For countries outside of the UK and Republic of Ireland, where a product has failed due to faulty materials or manufacture, a replacement product or product part will be offered only.

Should Roman Ltd. carry out work as a result of a claim but subsequently it is revealed that the product has been abused or improperly installed, we reserve the right to charge the customer for the expense incurred.

The liability of Roman Ltd. is limited to the product supplied by Roman Ltd. and does not extend to consequential loss or damage arising from the defective product.

This Guarantee, which is effective for products purchased after February 1st 2006, states our entire liability and is offered to customers acquiring our products as consumers, not in the course of trade or business. Ex displays or products reinstalled from their original position are not covered under this guarantee.

usage and are therefore covered on all products for 1 year from installation.

Roman products not included in the Lifetime Guarantee are Roman Acrylic Trays

Roman Ultra Care pre-coat is not covered by this guarantee and it must be maintained by applying Ultra Care from a bottle on an ongoing basis.

Commercial projects with specific guarantee requirements can be subject to negotiation and agreement on a project by project basis. Any such agreements must be confirmed in writing prior to product supply or commencement in project works.

This guarantee does not affect your statutory right

This guarantee is wholly applicable in the U.K. and Republic of Ireland – export conditions as indicated

Roman Ltc

Whitworth Avenue, Aycliffe Business Park, County Durham, DL5 6YN Tel: 01325 311318 Fax: 01325 319889















ROMAN HEAD OFFICE

Whitworth Avenue, Aycliffe Business Park, County Durham, DL5 6YN, England, UK.

GENERAL RECEPTION

Phone: +44 (0) 1325 311318

UK CUSTOMER RELATIONS

Phone: +44 (0) 1325 328033 Email: custserv@roman-showers.com

UK SALES

Phone: +44 (0) 1325 328034 Email: orders@roman-showers.com

INTERNATIONAL SALES/CUSTOMER RELATIONS

Phone: +44 (0) 1325 327740

Email: international@roman-showers.com www.roman-showers.com/international

ROMAN - IRELAND

W10F Ladytown Business Park Naas County Kildare Ireland Phone: +353 (0) 45 408 118

Email: irelandsales@roman-showers.com

ROMAN - ASIA PACIFIC

Roman Asia Sdn Bhd (941603-K) No.6, Jalan Olivin, Taman Industri Sungai Purun, 43500 Semenyih, Selangor, Malaysia.

Phone: +60 (0) 3 8727 8816 Email: romanasia@roman-showers.com

